Revision: 4.1 Date: 10.06.2019

ACCORDING TO EC-REGULATIONS 1907/2006 (REACH), 1272/2008 (CLP) & 2015/830



SECTION 1: IDENTIFICATION OF THE SUBSTANCE/MIXTURE AND OF THE COMPANY/UNDERTAKING

1.1 Product identifier

Product Name Naphtha (petroleum), full-range straight-run

Product Description V4007-C7+ full-range straight-run-Naphtha (petroleum), full-range

straight-run

Trade Name C7+ full-range straight-run

 Product code
 C7+STRAI

 CAS No.
 64741-42-0

 EC No.
 265-042-6

REACH Registration No.

1.2 Relevant identified uses of the substance or mixture

and uses advised against Identified Use(s)

No.	Exposure Scenario	Page:
1	Distribution of Naphtha (petroleum), full-range straight-run (0 -	12
	1 % benzene content)	
2	Formulation and (re)packing of Naphtha (petroleum), full-range	15
	straight-run (0 – 1 % benzene content) and Mixtures	
3	Use of Naphtha (petroleum), full-range straight-run (0 – 1 %	18
	benzene content) as a fuel (Industrial)	
4	Use of Naphtha (petroleum), full-range straight-run (0 – 1 $\%$	21
	benzene content) as a fuel (Professional)	
5	Use of Naphtha (petroleum), full-range straight-run (0 - 1 %	24
	benzene content) as a fuel (Consumer)	

Uses Advised Against Anything other than the above.

1.3 Details of the supplier of the safety data sheet

Company Identification Vitol SA

Place des Bergues 3 P.O. Box 2056 1211 Geneva 1 Switzerland

 Telephone
 +31 10 498 7200

 Fax
 +31 10 452 9545

 E-Mail (competent person)
 xrea ch@vitol.com

1.4 Emergency telephone number

Emergency Phone No. +44 (0) 1235 239 670, 24/7
Languages spoken All official European languages.

SECTION 2: HAZARDS IDENTIFICATION

2.1 Classification of the substance or mixture

2.1.1 Regulation (EC) No. 1272/2008 (CLP) Flam. Liq. 1; H224

Asp. Tox. 1; H304 Skin Irrit. 2; H315 Muta. 1B; H340 Carc. 1B; H350 Repr. 2; H361fd

STOT SE 3; H336 (Central nervous system, Inhalation)

Aquatic Chronic 2; H411

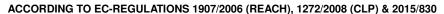
2.2 Label elements According to Regulation (EC) No. 1272/2008 (CLP)

Product Description V4007-C7+ full-range straight-run-Naphtha (petroleum), full-range

straight-run

Page: 1 of 26

Revision: 4.1 Date: 10.06.2019





Hazard Pictogram(s)









Signal Word(s)

Hazard Statement(s)

Danger

H224: Extremely flammable liquid and vapour.

H304: May be fatal if swallowed and enters airways.

H315: Causes skin irritation.

H340: May cause genetic defects.

H350: May cause cancer.

H361fd: Suspected of damaging fertility. Suspected of damaging the unborn

hild

H336: May cause drowsiness or dizziness. (Central nervous system, Inhalation)

H411: Toxic to aquatic life with long lasting effects.

Precautionary Statement(s)

P201: Obtain special instructions before use.

P210: Keep away from heat, hot surfaces, sparks, open flames and other

ignition sources. No smoking.

P273: Avoid release to the environment.

P280: Wear protective gloves/protective clothing/eye protection/face protection. P301+P310: IF SWALLOWED: Immediately call a POISON CENTER/doctor.

P331: Do NOT induce vomiting.

P403+P233: Store in a well-ventilated place. Keep container tightly closed.

2.3 Other hazards

May form explosive mixture with air. The vapour is heavier than air; beware of pits and confined spaces. May cause irritation to eyes and air passages.

Product may release Hydrogen Sulphide: A specific assessment of inhalation risks from the presence of hydrogen sulphide in tank headspaces, confined spaces, product residue, tank waste and waste water, and unintentional releases should be made to help determine controls appropriate to local circumstances.

circumstances.

SECTION 3: COMPOSITION/INFORMATION ON INGREDIENTS

3.1 Substances

SUBSTANCE	CAS No.	EC No.	%W/W
Naphtha (petroleum), full-range straight-run	64741-42-0	265-042-6	100

SECTION 4: FIRST AID MEASURES



4.1 Description of first aid measures

Self-protection of the first aider

Eliminate sources of ignition. If it is suspected that fumes are still present, the responder should wear an appropriate mask or self-contained breathing apparatus. Drench contaminated clothing with water before removing to avoid risk of sparks from static electricity. It may be dangerous to the person providing aid to give mouth-to-mouth resuscitation. Avoid all contact. Do not ingest. If swallowed then seek immediate medical assistance.

H2S Warning:

Hydrogen sulphide (H2S) can accumulate in the headspace of storage tanks and reach potentially hazardous concentrations.

If there is any suspicion of inhalation: A self contained breathing apparatus should be worn. Remove to fresh air immediately.

IF INHALED: If breathing is difficult, remove victim to fresh air and keep at rest in a position comfortable for breathing. Maintain an open airway. Loosen tight

Inhalation

Page: 2 of 26

Revision: 4.1 Date: 10.06.2019

ACCORDING TO EC-REGULATIONS 1907/2006 (REACH), 1272/2008 (CLP) & 2015/830



Skin Contact

Eye Contact

Ingestion

4.2 Most important symptoms and effects, both acute and delayed

4.3 Indication of any immediate medical attention and special treatment needed

Notes to a physician:

clothing such as a collar, tie, belt or waistband. Get medical advice/attention if you feel unwell.

IF ON SKIN (or hair): Remove contaminated clothing immediately and wash affected skin with plenty of water or soap and water. If irritation (redness, rash, blistering) develops, get medical attention.

IF IN EYES: Rinse cautiously with water for several minutes. Remove contact lenses, if present and easy to do. Continue rinsing. If eye irritation persists, get medical advice/attention.

IF SWALLOWED: Do not induce vomiting because of risk of aspiration into the lungs. If vomiting occurs spontaneously, keep head below hips to prevent aspiration into the lungs. If unconscious, place in recovery position and get medical attention immediately. Do not give anything by mouth to an unconscious person. Get medical attention immediately. Do not wait for symptoms to appear. Inhalation: May cause drowsiness or dizziness. Headache, nausea and vomiting.

Skin Contact: Causes skin irritation.

Eye Contact: Causes serious eye irritation.

Ingestion: Aspiration into the lungs may cause chemical pneumonitis, which can be fatal. Ingestion may cause irritation of the gastrointestinal tract. Nausea, Vomiting and Diarrhoea.

Treat symptomatically.

IF INHALED: If unconscious, place in recovery position and get medical attention immediately. Administer oxygen if available and artificial respiration if necessary.

IF SWALLOWED: Do not induce vomiting because of risk of aspiration into the lungs. If aspiration is suspected obtain immediate medical attention. If vomiting occurs spontaneously, keep head below hips to prevent aspiration into the lungs.

SECTION 5: FIREFIGHTING MEASURES

5.1 Extinguishing media

Suitable Extinguishing media

Unsuitable extinguishing media

5.2 Special hazards arising from the substance or mixture Extinguish with sand or dry chemical. Foam, Carbon dioxide, Water fog or dry powder

Do not use water jet. Direct water jet may spread the fire.

Extremely flammable liquid and vapour. Will float and can be reignited on surface water. Decomposes in a fire giving off toxic fumes: A mixture of solid and liquid particulates and gases including unidentified organic and inorganic compounds. May form explosive mixture with air. Prevent liquid entering sewers, basements and any watercourses. Vapours are heavier than air and may travel considerable distances to a source of ignition and flashback. If sulphur compounds are present in appreciable amounts, combustion products may include also H2S and SOx (sulfur oxides) or sulfuric acid

Fight fire with normal precautions from a reasonable distance. Fire fighters should wear complete protective clothing including self-contained breathing apparatus. Keep containers cool by spraying with water if exposed to fire. Avoid release to the environment. Dike fire control water for later disposal.

Advice for fire-fighters

5.3

SECTION 6: ACCIDENTAL RELEASE MEASURES

6.1 Personal precautions, protective equipment and emergency procedures Caution - spillages may be slippery. Ensure operatives are trained to minimise exposures. Ensure suitable personal protection during removal of spillages. Eliminate sources of ignition. Shut off leaks if without risk. Keep away from heat, hot surfaces, sparks, open flames and other ignition sources. No smoking. Avoid all contact with substance. Ensure adequate ventilation. Do not breathe vapour. Do not ingest. If swallowed then seek immediate medical assistance. Do not use sparking tools. Use non-sparking ventilation systems, approved explosion-proof equipment, and intrinsically safe electrical systems.

Product may release Hydrogen Sulphide. Exposure controls - These controls may include: Segregation of areas, Access only to authorised persons, Permit to

H2S Warning:

Environmental precautions

Revision: 4.1 Date: 10.06.2019

6.2

ACCORDING TO EC-REGULATIONS 1907/2006 (REACH), 1272/2008 (CLP) & 2015/830



Small spillages: Large spillages: work systems, Confined space working procedures, Area H2S alarms, Personal H2S alarms, Personal escape sets, H2S awareness training. Please see section 8 for appropriate personal protection equipment

Wear flame-resistant antistatic protective clothing.

Evacuate the area and keep personnel upwind. Drench contaminated clothing with water before removing to avoid risk of sparks from static electricity. Avoid all contact. Wear chemical protection suit and breathing apparatus. See Also Section: 8.

Avoid release to the environment. Do not allow to enter drains, sewers or watercourses. Spillages or uncontrolled discharges into watercourses must be alerted to the Environment Agency or other appropriate regulatory body. If necessary: Dike area to contain the spill and prevent releases to sewers, drains, or other waterways.

6.3 Methods and material for containment and cleaning up

Provided it is safe to do so, isolate the source of the leak. Use non-sparking equipment when picking up flammable spill. The vapour is heavier than air; beware of pits and confined spaces. Ensure that the equipment is adequately grounded. Allow small spillages to evaporate provided there is adequate ventilation. Wear flame-resistant antistatic protective clothing. Wear chemical protection suit and breathing apparatus.

Spillages onto land:

In case of soil contamination, remove contaminated soil and treat in accordance with local regulations. Adsorb spillages onto sand, earth or any suitable adsorbent material. Transfer to a lidded container for disposal or recovery. Dispose of this material and its container as hazardous waste.

Small spillages: Allow small spillages to evaporate provided there is adequate ventilation. Wear flame-resistant antistatic protective clothing.

Large spillages: Cover spillage with foam to reduce evaporation. Do not use water jet

Collect as much as possible in clean container for reuse or disposal.

Small spillages: Contain product with floating barriers or other equipment. Collect spilled product by absorbing with specific floating absorbents.

Large spillages: Open waters should be contained with floating barriers or other mechanical means and recovered, only if this is strictly necessary and if fire/explosion risks can be adequately prevented. Otherwise control the spreading of the spillage, and let the substance evaporate naturally.

See Section: 8,13

Spillages on water or at sea:

6.4 Reference to other sections

SECTION 7: HANDLING AND STORAGE

7.1 Precautions for safe handling

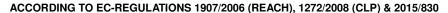
H2S Warning:

7.2 Conditions for safe storage, including any incompatibilities

Obtain special instructions before use. Keep away from sources of ignition - No smoking. Use only outdoors or in a well-ventilated area. Prevent vapour build up by providing adequate ventilation during and after use. May form explosive mixtures with air. Take action to prevent static discharges. Use non-sparking tools. All parts of the plant and equipment should be electrically bonded together and connected to earth. Electrical continuity should be checked at regular intervals. Antistatic clothing and footwear should be used. The vapour is heavier than air; beware of pits and confined spaces. Avoid all contact with substance. Do not ingest. If swallowed then seek immediate medical assistance. Do not breathe vapour. See Section: 8. Keep good industrial hygiene. Wash hands thoroughly after handling. Contaminated clothing should be thoroughly cleaned. Product may release Hydrogen Sulphide: A specific assessment of inhalation risks from the presence of hydrogen sulphide in tank headspaces, confined spaces, product residue, tank waste and waste water, and unintentional releases should be made to help determine controls appropriate to local circumstances. These controls may include: Segregation of areas, Access only to authorised persons, Permit to work systems, Confined space working procedures, Area H2S alarms, Personal H2S alarms, Personal escape sets, H2S awareness training.

Light hydrocarbon vapours can build up in the headspace of containers. These can cause flammability / explosion hazards. Bund storage facilities to prevent soil and water pollution in the event of spillage. Keep only in original packaging. Keep containers properly sealed when not in use. Protect from sunlight.

Revision: 4.1 Date: 10.06.2019





Containers of this material may be hazardous when empty since they retain product residue. Empty container may contain product residue which may result

in flammable or explosive vapours inside the container.

Stable at ambient temperatures.

Suitable containers: Stainless steel, Mild steel

Do not store in: Synthetic materials Keep away from oxidising agents.

See Section: 1.2 and/or Exposure Scenario.

SECTION 8: EXPOSURE CONTROLS/PERSONAL PROTECTION

8.1 Control parameters

7.3

Occupational Exposure Limits 8.1.1

Storage temperature

Incompatible materials

Specific end use(s)

Storage measures

No Occupational Exposure Limit assigned. Users are advised to consider national Occupational Exposure Limits or other equivalent values.

8.1.2 Biological limit value Not established.

8.1.3 **PNECs and DNELs** PNEC: Not established. Naphtha (petroleum), full-range straight-run is a hydrocarbon UVCB. The hydrocarbon block method is used in PETRORISK to calculate the environmental toxicity (HC5) of each group of components in the substance. These are used to estimate the environmental risk for the substance. Therefore individual environmental compartments PNECs are not available for this product.

Naphtha (petroleum), full-range straight- run Derived No Effect Level	Oral	Inhalation	Dermal
Worker - Long Term - Systemic effects	-	1300 mg/m ³	-
Worker - Long Term - Local effects	-	840 mg/m ³	-
Worker - Acute - Local effects	-	1100 mg/m ³	-
Consumer - Long Term - Systemic effects	-	1200 mg/m ³	-
Consumer - Long Term - Local effects	-	180 mg/m³	-
Consumer - Acute - Local effects	-	640 mg/m ³	-

8.2 **Exposure controls**

8.2.1 Appropriate engineering controls Provide adequate ventilation, including appropriate local extraction if dusts, fumes or vapours are likely to be evolved. Store in a cool/low-temperature, wellventilated (dry) place away from heat and ignition sources. Guarantee that the eye flushing systems and safety showers are located close to the working place.

8.2.2 Individual protection measures, such as personal protective equipment (PPE)

Protective clothing should be selected specifically for the working place, depending on concentration and quantity of the hazardous substances handled. The resistance of the protective clothing to chemicals should be ascertained with the respective supplier.

Fuels are typically used, transferred and transported in closed systems. If exposure is likely (i.e. during sampling) the following advice may be appropriate. Keep good industrial hygiene. Always wash hands before smoking, eating and drinking. Do not eat, drink or smoke at the work place.

Refer to annexes for exposure scenarios detailing use specific exposure controls

Eye/ face protection



Use eye protection according to EN 166, designed to protect against liquid splashes.

Skin protection



Hand protection: Wear impervious gloves (EN374). Gloves should be changed regularly to avoid permeation problems. Breakthrough time of the glove material: refer to the information provided by the gloves' producer.

Recommended: Nitrile rubber.

Body protection: Wear anti-static clothing and shoes.

Revision: 4.1 Date: 10.06.2019

ACCORDING TO EC-REGULATIONS 1907/2006 (REACH), 1272/2008 (CLP) & 2015/830



small scale: Wear suitable coveralls to prevent exposure to the skin.

large scale: Chemical protection suit.

Respiratory protection



When the product is heated /In case of inadequate ventilation wear respiratory protection. The use of a high efficiency filter (EN143) is recommended. Filter type A1

•

Closed system(s): Not normally required.

Thermal hazards Not applicable.

8.2.3 Environmental Exposure Controls Avoid release to the environment.

SECTION 9: PHYSICAL AND CHEMICAL PROPERTIES

9.1 Information on basic physical and chemical

propertiesAppearance

Odour
Odour threshold

рΗ

Melting point/freezing point

Initial boiling point and boiling range

Flash point Evaporation rate

Flammability (solid, gas)

Upper/lower flammability or explosive limits

opportional national of explosive intil

Vapour pressure

Vapour density

Relative density Solubility(ies)

Partition coefficient: n-octanol/water

Auto-ignition temperature Decomposition Temperature Viscosity

Explosive properties

Oxidising properties

10.2

Colourless liquid Hydrocarbon Not established.

Not established. < - 60 °C < 35 °C

< -40 °C Not established. Not applicable - Liquid

Flammable Limits (Lower) (%v/v) 1.4 Flammable Limits (Upper) (%v/v) 7.6

Flammable Limits (Upper) (%v/v) 4 - 240 kPa @ 37.8°C

> 2 0.62 - 0.88 g/cm³ @ 15 °C Immiscible with water.

Not applicable. Substance is complex UVCB.

> 220 °C Not established. <1 mm²/s @ 20 °C

Not explosive. (Vapour may create explosive atmosphere.)

Not oxidising.

9.2 Other information None known.

SECTION 10: STABILITY AND REACTIVITY

10.1 Reactivity Stable under normal conditions. Reacts with - Strong oxidising agents

Chemical stability Stable under normal conditions. Hazardous polymerisation will not occur.

Product may release Hydrogen Sulphide.

10.3 Possibility of hazardous reactions Extremely flammable liquid and vapour. May form explosive mixture with air.

Vapours are heavier than air and may travel considerable distances to a source

of ignition and flashback. Product may release Hydrogen Sulphide.

10.4 Conditions to avoid Elevated temperature. Keep away from heat, hot surfaces, sparks, open flames

and other ignition sources. No smoking. Keep away from direct sunlight.

10.5 Incompatible materials Keep away from oxidising agents. Strong Acids and Alkalis.

10.6 Hazardous decomposition product(s)A mixture of solid and liquid particulates and gases including unidentified organic and inorganic compounds. Decomposes in a fire giving off toxic fumes:

COx, H2S, SOx,

SECTION 11: TOXICOLOGICAL INFORMATION

11.1 Information on toxicological effects

All test data taken from existing ECHA registrations for the substances

Acute toxicity - Ingestion

Based upon the available data, the classification criteria are not met.

Page: 6 of 26

Revision: 4.1 Date: 10.06.2019

ACCORDING TO EC-REGULATIONS 1907/2006 (REACH), 1272/2008 (CLP) & 2015/830



LD50 > 5000 mg/kg bw/day (rat) (OECD 401)

Acute toxicity - Inhalation Based upon the available data, the classification criteria are not met.

LC50 Vapour > 5600 mg/m³ Air (rat) (OECD 403)

Acute toxicity - Skin Contact Based upon the available data, the classification criteria are not met.

LD50 > 2000 mg/kg bw/day (rabbit) (OECD 402)

Skin corrosion/irritation Skin Irrit. 2; Causes skin irritation.

Irritating to skin. (rabbit) (OECD 404)

Serious eye damage/irritation Based upon the available data, the classification criteria are not met.

Not irritating to eyes (rabbit) (OECD 405)

Respiratory or skin sensitizationBased upon the available data, the classification criteria are not met.

Sensitisation (guinea pig) - Negative (OECD 406)

Germ cell mutagenicity Muta. 1B; May cause genetic defects. Harmonised Classification.

ECHA Registration Endpoint summary: According to EU CLP Classification (EC no. 1272/2008), there is a regulatory requirement to classify gasoline and naphtha streams as hazardous for this endpoint when they contain >0.1%

benzene

Carcinogenicity Carc. 1B; May cause cancer. Harmonised Classification.

ECHA Registration Endpoint summary: According to EU CLP Classification (EC no. 1272/2008), there is a regulatory requirement to classify gasoline and naphtha streams as hazardous for this endpoint when they contain >0.1%

benzene

Reproductive toxicity Repr. 2; Suspected of damaging fertility or the unborn child.

ECHA Registration Endpoint summary: According to EU CLP Classification (EC no. 1272/2008), there is a regulatory requirement to classify gasoline and naphtha streams as hazardous for this endpoint when they contain >0.1%

Toluene and/or n-hexane

STOT - single exposure STOT SE 3; May cause drowsiness or dizziness.

Weight of evidence approach

STOT - repeated exposure Based upon the available data, the classification criteria are not met.

Oral: No adverse effect observed (rat) (Halder CA, et al. (1985))

Inhalation: No adverse effect observed (rat) (OECD 453)

Chronic - Systemic effects NOAEC 1402 mg/m³

Dermal: No adverse effect observed. (mouse) (OECD TG 410)

Chronic - Systemic effects NOAEL 375 mg/kg bw/day

Asp. Tox. 1; May be fatal if swallowed and enters airways. Harmonised

Classification.

Viscosity: <1 mm²/s @ 20 °C

11.2 Other information None.

SECTION 12: ECOLOGICAL INFORMATION

Aspiration hazard

12.1 Toxicity Aquatic Chronic 2; Toxic to aquatic life with long lasting effects.

Short Term (acute): LL50 (Fish) (96hr) 10 mg/l (OCED 203)

Long Term (Chronic):

According to the EU CLP Regulation (EC No. 1272/2008) criteria, substances in the low boiling point naphtha category are classified as Chronic Category 2

(H411) for the environment based on acute invertebrate and alga toxicity.

12.2 Persistence and degradability Readily biodegradable. (OECD 301F)

12.3 Bioaccumulative potential Substance is complex UVCB. The BCF (fish) of this substance components is

well below the criteria for bioaccumulation. Therefore, this substance is not considered as bioaccumulative substance. (ECHA registration dossier: PBT

assessment 2)

12.4 Mobility in soil The product is predicted to have low mobility in soil. Immiscible with water.

12.5 Results of PBT and vPvB assessment Substance is complex UVCB. This substance does not contain PBT constituents

included in the SVHC candidate list at concentrations above 0.1%.

12.6 Other adverse effects None known.

SECTION 13: DISPOSAL CONSIDERATIONS

13.1 Waste treatment methods

Dispose of this material and its container as hazardous waste. Do not empty into drains, dispose of this material and its container at hazardous or special waste collection point. Disposal should be in accordance with local, state or national

Page: 7 of 26

Revision: 4.1 Date: 10.06.2019

ACCORDING TO EC-REGULATIONS 1907/2006 (REACH), 1272/2008 (CLP) & 2015/830



legislation. Containers of this material may be hazardous when empty since they retain product residue. Containers must not be punctured or destroyed by burning, even when empty. Allocation of a waste code number, according to the European Waste Catalogue, should be carried out in agreement with the regional waste disposal company. Waste code: 13 07 01

SECTION 14: TRANSPORT INFORMATION

		ADR/RID	IMDG/ADN		
14.1	UN number	UN 1268	UN 1268		
14.2	Proper Shipping Name	PETROLEUM DISTILLATES N.O.S.	PETROLEUM DISTILLATES N.O.S.		
14.3	Transport hazard class(es)	3	3+(N2, CMR,F)		
14.4	Packing group	1	1		
14.5	Environmental hazards	MILIEUGEVAARLIJK / ENVIRONMENTALLY H /DANGEREUX POUR/ L'ENVIRONNEMENT	IAZARDOUS/ UMWELTGEFÄHREND		
14.6	Special precautions for user	See Section: 2			
14.7	Transport in bulk according to Annex	This product is being carried under the scope of MARPOL Annex 1. Special Precautions: Refer			
	II of MARPOL 73/78 and the IBC Code	to Chapter 7 'Handling and Storage' for special precautions which a user needs to be aware of, or needs to comply with, in connection with transport.			
14.8	Additional Information	ADR HIN: 33	EmS: F-E, S-E		
		Tunnel Restriction Code: 3 (D/E) Limited Quantity: 500 ml	Limited Quantity: 500ml		

SECTION 15: REGULATORY INFORMATION

Safety, health and environmental

regulations/legislation specific for the substance or

mixture

15.1.1 EU regulations

15.1

Seveso Upper Tier: 25000 tonnes

Lower Tier: 2500 tonnes

Annex XVII (Restrictions) In accordance with REACH Annex XVII entry 30 (c) this substance is exempt

from Entry 28 and 29 of REACH Annex XVII as it is to be sold as a fuel in a

closed system.

15.1.2 National regulations

Germany Wassergefährdungsklasse (Germany). WGK number: 3

15.2 A REACH chemical safety assessment (CSA) has been carried out. Refer to Chemical Safety Assessment

annexes for exposure scenarios detailing use specific exposure controls.

SECTION 16: OTHER INFORMATION

Sections indicated with the following have been revised

Header and Section 1.3

Updated version and date. New SDS Regulation 2015/830 format, all sections have been updated to include new information. Please review SDS with care.

References:

Existing ECHA registration(s) for Naphtha (petroleum), full-range straight-run (CAS No. 64741-42-0) and Chemical Safety Report.

This Safety Data Sheet was prepared in accordance with EC Regulation (EC) 1907/2006 (REACH), 1272/2008 (CLP) & 2015/830.

Literature References:

Halder CA, et al., 1985, Hydrocarbon nephropathy in male rats: identification of the nephrotoxic components of unleaded gasoline., 1. Toxicol. Ind. Health 1:67-87

LEGEND

I TFI Long Term Exposure Limit STEL Short Term Exposure Limit Derived No Effect Level DNFI

PNEC Predicted No Effect Concentration

PBT PBT: Persistent, Bioaccumulative and Toxic

Page: 8 of 26

Revision: 4.1 Date: 10.06.2019

ACCORDING TO EC-REGULATIONS 1907/2006 (REACH), 1272/2008 (CLP) & 2015/830



vPvB very Persistent and very Bioaccumulative

OECD Organisation for Economic Cooperation and Development

ES Exposure Scenario

NOAEC no observed adverse effect concentration
NOAEL No Observed Adverse Effect Level

Training advice: Consideration should be given to the work procedures involved and the potential extent of exposure as they may determine whether a higher level of protection is required.

Disclaimers

Information contained in this publication or as otherwise supplied to Users is believed to be accurate and is given in good faith, but it is for the Users to satisfy themselves of the suitability of the product for their own particular purpose. Vitol SA gives no warranty as to the fitness of the product for any particular purpose and any implied warranty or condition (statutory or otherwise) is excluded except to the extent that exclusion is prevented by law. Vitol SA accepts no liability for loss or damage (other than that arising from death or personal injury caused by defective product, if proved), resulting from reliance on this information. Freedom under Patents, Copyright and Designs cannot be assumed.

Annex to the extended Safety Data Sheet (eSDS)

See below -

Revision: 4.1 Date: 10.06.2019

ACCORDING TO EC-REGULATIONS 1907/2006 (REACH), 1272/2008 (CLP) & 2015/830



Naphtha (petroleum), full-range straight-run (0 -1% benzene content)

CAS Number 64741-42-0 EC Number 265-042-6

Summary of Parameters

Physical Parameters					
Vapour pressure (Pa)			4 – 240 @ 37.8 °C (Value used for exposure assessment = 340)		
Partition Coefficien	t (log K _{ow})		2.00 - 20.43		
Aqueous solubility	(mg L ⁻¹)		1.6E+03 - 5.1E-18 (Value used for exposure assessment = 2.0E+02)		
Molecular weight			Not applicable		
Biodegradability			Not defined		
Human health Par	Human health Parameter (DNELs)				
	Short term	Inhalation (mg/m³)	1100		
Worker		Dermal (mg/kg bw/day)	Not applicable		
vvorker	Long Term	Inhalation (mg/m³)	3.2 (= 1 ppm)*		
		Dermal (mg/kg bw/day)	0.234*		
		Inhalation (mg/m³)	0.0032 (=1 ppb)* (0.93 mg/kg bw/day)		
Consumer		Dermal (mg/kg bw/day)	0.234*		
		Oral (mg/kg ⁻¹ bw/day ⁻¹)	8.8		

Environmental Parameter (PNECs)

Naphtha (petroleum), full-range straight-run is a hydrocarbon UVCB. The hydrocarbon block method is used in PETRORISK to calculate the environmental toxicity (HC5) of each group of components in the substance. These are used to estimate the environmental risk for the substance. Therefore individual environmental compartments PNECs are not available for this product.

Page: 10 of 26

^{*} Concentration: benzene (Worst case assumption. Contains benzene. @1%).

Revision: 4.1 Date: 10.06.2019

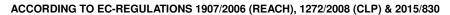




Table of Contents

Number	Title	Page:
Exposure Scenario 1	Distribution of Naphtha (petroleum), full-range straight-run (0 - 1 % benzene content)	12
Exposure Scenario 2	Formulation and (re)packing of Naphtha (petroleum), full-range straight-run (0 – 1 % benzene content)	15
Exposure Scenario 3	Use of Naphtha (petroleum), full-range straight-run (0 – 1 % benzene content) as a fuel - Industrial	18
Exposure Scenario 4	Use of Naphtha (petroleum), full-range straight-run (0 – 1 % benzene content) as a fuel - Professional	21
Exposure Scenario 5	Use of Naphtha (petroleum), full-range straight-run (0 – 1 % benzene content) as a fuel - Consumer	24

Contributing Scenarios

Workers	
PROC1	Chemical production or refinery in closed process without likelihood of exposure or processes with equivalent containment conditions.
PROC2	Chemical production or refinery in closed continuous process with occasional controlled exposure or processes with equivalent containment conditions
PROC2 (Storage)	Use in closed, continuous process with occasional controlled exposure. Bulk product storage.
PROC3	Manufacture or formulation in the chemical industry in closed batch processes with occasional controlled exposure or processes with equivalent containment condition.
PROC3 (Sampling)	Use in closed, continuous process with occasional exposure. Sample collection
PROC8a (Maintenance)	Transfer of substance or preparation (charging/discharging) from/to vessels/large containers at non-dedicated facilities Clean down and maintenance of vessels and containers.
PROC8b (Bulk)	Transfer of substance or preparation (charging/discharging) from/to vessels/large containers at dedicated facilities Bulk transfer in a closed system
PROC8b (Drum)	Transfer of substance or preparation (charging/discharging) from/to vessels/large containers at dedicated facilities Drum or batch transfers.
PROC8b (Refueling)	Transfer of substance or preparation (charging/discharging) from/to vessels/large containers at dedicated facilities Refueling vehicles, light aircraft or marine craft
PROC8b (aircraft)	Transfer of substance or preparation (charging/discharging) from/to vessels/large containers at dedicated facilities Refueling aircraft
PROC15	Use as laboratory reagent.
PROC16	Using material as fuel sources, limited exposure to unburned product to be expected.
PROC16 (Additive)	Using material as fuel sources, limited exposure to unburned product to be expected. Use as a fuel additive.
Environment	
ERC1	Manufacture of substance
ERC2	Formulation of preparations
ERC3	Formulation in materials
ERC4	Industrial use of processing aids in processes and products, not becoming part of articles
ERC5	Industrial use resulting in inclusion into or onto a matrix
ERC6a	Industrial use resulting in manufacture of another substance (use of intermediates)
ERC6b	Industrial use of reactive processing aids
ERC6c	Industrial use of monomers for manufacture of thermoplastics
ERC6d	Industrial use of process regulators for polymerisation processes in production of resins, rubbers, polymers
ERC7	Industrial use of substances in closed systems
ERC9a	Wide dispersive indoor use of substances in closed systems
ERC9b	Wide dispersive outdoor use of substances in closed systems
Consumer	
PC13	Fuels
	(Automotive refueling)
	(Scooter refueling)
	(Garden equipment refueling)
	(Garden equipment use)

Page: 11 of 26

Revision: 4.1 Date: 10.06.2019

ACCORDING TO EC-REGULATIONS 1907/2006 (REACH), 1272/2008 (CLP) & 2015/830



Exposure Scenario 1 – Distribution of Naphtha (petroleum), full-range straight-run (0 – 1 % benzene content)

1.0 Contributing Scenarios				
Sector of uses SU	SU3 Industrial uses: Uses of substances as such or in preparations at industrial sites			
Process category [PROC]	PROC1 PROC2 PROC2 (Storage) PROC3 PROC3 (Sampling) PROC8a (Maintenance) PROC8b (Bulk) PROC15			
Chemical product category [PC]	Not applicable			
Article Categories [AC]	Not applicable			
Environmental release categories [ERC]	ERC1 ERC2 ERC3 ERC4 ERC5 ERC66 ERC66 ERC66 ERC66 ERC66 ERC66 ERC67			
Specific Environmental Release Categories SPERC	ESVOC SpERC 1.1b v.1			

2.0 Operational conditions and risk management measures					
2.1 Control of worker exposure					
Product characteristics					
Physical form of product	Liquid with high volatility.				
Concentration of substance in product	Covers concentrations up to 10	00% (≤ 1 % benzene content)			
Human factors not influenced by risk mana	gement				
Potential exposure area	Not defined				
Frequency and duration of use					
Exposure duration per day	Covers daily exposures up to 8	hours (unless stated differently).			
Frequency of use (days per year)	300				
Other operational conditions affecting world	ker exposure				
A = 0 = 0 = 0 = 0	PROC3, PROC2 (Storage)	Outdoor			
Area of use	All other PROC's	Not defined (default = Indoor)			
Characteristics of the surroundings	Not defined				
On and many male ship to all asticities					

General measures applicable to all activities

Assumes a good basic standard of occupational hygiene is implemented. Assumes activities are at ambient temperature (unless stated differently).

General measures (skin irritants)

Avoid direct skin contact with product. Identify potential areas for indirect skin contact. Wear gloves (tested to EN374) if hand contact with substance likely. Clean up contamination/spills as soon as they occur. Wash off any skin contamination immediately. Provide basic employee training to prevent/minimise exposures and to report any skin problems that may develop.

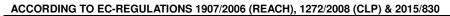
General measures (carcinogens)

Consider technical advances and process upgrades (including automation) for the elimination of releases. minimise exposure using measures such as closed systems, dedicated facilities and suitable general/local exhaust ventilation. Drain down systems and clear transfer lines prior to breaking containment. Clean/flush equipment, where possible, prior to maintenance Where there is potential for exposure: restrict access to authorised persons; provide specific activity training to operators to minimise exposures; wear suitable gloves and coveralls to prevent skin contamination; wear respiratory protection when its use is identified for certain contributing scenario; clear up spills immediately and dispose of waste safely. Ensure safe systems of work or equivalent arrangements are in place to manage risks. Regularly inspect, test and maintain all control measures. Consider the need for risk based health surveillance.

Hood for hisk based freath surveillance.					
Technical conditions of use					
PROC1, PROC2, PROC3 Handle substance within a closed system.					
PROC8b (Bulk)	Ensure material transfers are under containment or extract ventilation. (Efficiency of at least 90 %)				
PROC15	Use fume cupboard. (Efficiency of at least 90 %)				
Organisational measures					
PROC3 (Sampling) Sample via a closed loop or other system to avoid exposure. (Efficiency of at least 95 %)					
Drain down and flush system prior to equipment break-in or maintenance. Retain drain downs in sealed storage pending disposal or for subsequent recycle. Clear spills immediately. (Inhalation - efficiency of at least 90 %)					
Risk management measures related to human health					

Page: 12 of 26

Revision: 4.1 Date: 10.06.2019





At least 90 %) Continued to the protection No special measures are required.	Respiratory protection	No special measures are required.				
Eye Protection No special measures are required. Dither operational conditions affecting worker exposure		PROC2		least 80 %)		
Other operational conditions affecting worker exposure	Hand and/or Skin protection	PROC8a (Maintenance	e)	combination with 'basic' employee training. (Efficiency of		
Wear suitable coveralls to prevent exposure to the skin. Clear transfer lines prior to de-coupling. Avoid dip sampling. 2.2 Control of environmental exposure Amounts used Fraction of EU tonnage used in region: Fraction of Regional use tonnage (tons/year): Fraction of Regional use tonnage (tons/year): Fraction of Regional use (tons/year): Fraction of Regional tonnage used locally: tons/year 2.0E-03 Annual site tonnage (tons/year): 62,000 Average daily use (kg/day) 210,000 Environment factors not influenced by risk management Flow rate of receiving surface water (m²/d): Local freshwater dilution factor: 10 Local marine water dilution factor: 10 Local marine water dilution factor: 10 Coperational conditions Emission days (days/year): Release fraction to air from process (initial release prior to RMM): Release fraction to soil from process (initial release prior to RMM): 1.0E-05 Release fraction to soil from process (initial release prior to RMM): 1.0E-05 Release fraction to soil from process (initial release prior to RMM): 1.0E-05 Release fraction to soil from process (initial release prior to RMM): 1.0E-05 Release fraction to soil from process (initial release prior to RMM): 1.0E-05 Release fraction to soil from process (initial release prior to RMM): 1.0E-05 Release fraction to soil from process (initial release prior to RMM): 1.0E-05 Release fraction to soil from process (initial release prior to RMM): 1.0E-05 Release fraction to soil from process (initial release prior to RMM): 1.0E-05 Release fraction to soil from process (initial release prior to RMM): 1.0E-05 Release fraction to soil from process (initial release prior to RMM): 1.0E-05 Release fraction to soil from process (initial release prior to RMM): 1.0E-05 Release fraction to soil from process (initial release prior to RMM): 1.0E-05 Release fraction to be a tryical removal efficiency of (%): 1.0E-05 Release fraction to provide a typical removal efficiency of (%): 1.0E-05 Release fraction to provide a typical removal efficiency of (%): 1.0E-05 Rel	Eye Protection	No special measures a	re required			
### Amounts used Fraction of EU tonnage used in region: Regional use tonnage (tons/year): 3.1E+06 Fraction of Regional tonnage used locally: tons/year 2.0E-03 Annual site tonnage (tons/year): 62,000 Average daily use (kg/day) 210,000 Environment factors not influenced by risk management Flow rate of receiving surface water (m³/d): Not defined (default = 18,000) Local marine water dilution factor: 10 Local marine water dilution factor: 100 Operational conditions 300 Emission days (days/year): 300 Release fraction to air from process (initial release prior to RMM): 1.0E-03 Release fraction to soli from process (initial release prior to RMM): 1.0E-05 Release fraction to soli from process (initial release prior to RMM): 1.0E-05 Release fraction to provide a typical removal efficiency of (%): 90 If there is no discharge to domestic sewage treatment plant, Treat onsite wastewater (prior to receiving water discharge) to provide the required ermoval efficiency of (%): 0 If discharging to domestic sewage treatment plant, provide the required onsite wastewater removal efficiency of >= (%) 0 Treat air emission to provide a typical removal efficiency of (%): 0 0 Treat soil emission to provide a typical removal efficiency of (%): 0 0 Treat soil emission to provide a typical removal efficiency of (%): 0 0 0 Treat soil emission to provide a typical removal efficiency of (%): 0 0 0 0 0 Treat soil emission to provide a typical removal efficiency of (%): 0 0 0 0 0 0 0 0 0	Other operational conditions affecting worker expo	sure				
Announts used Fraction of EU tonnage used in region: 0.1	Wear suitable coveralls to prevent exposure to the skin	. Clear transfer lines prio	r to de-cou	oling. Avoid dip sampling.		
Fraction of EU tonnage used in region: Regional use tonnage (tons/year): Regional use tonnage (tons/year): Annual site tonnage (tons/year): Annual site tonnage (tons/year): Average daily use (kg/day) Average daily use (kg/day) Average daily use (kg/day) Average daily use (kg/day) Environment factors not influenced by risk management Flow rate of receiving surface water (m³/d): Local freshwater dilution factor: 10 Local marine water dilution factor: 100 Operational conditions Emission days (days/year): Release fraction to air from process (initial release prior to RMM): Release fraction to wastewater from process (initial release prior to RMM): Release fraction to soil from process (initial release prior to RMM): 1.0E-03 Release fraction to soil from process (initial release prior to RMM): 1.0E-05 Release fraction to wastewater from process (initial release prior to RMM): 1.0E-05 Release fraction to evaluate the service of the s	2.2 Control of environmental exposure					
Regional use tonnage (tons/year): Fraction of Regional tonnage used locally: tons/year Annual site tonnage (tons/year): Average daily use (kg/day) Average daily use (kg/day) Environment factors not influenced by risk management Flow rate of receiving surface water (m³/d): Local freshwater dilution factor: Local marine water dilution factor: 10 Operational conditions Emission days (days/year): Release fraction to air from process (initial release prior to RMM): Release fraction to soil from process (initial release prior to RMM): Release fraction to wastewater from process (initial release prior to RMM): 1.0E-03 Release fraction to soil from process (initial release prior to RMM): 1.0E-05 Release fraction to soil from process (initial release prior to RMM): 1.0E-05 Technical onsite conditions and measures to reduce or limit discharges, air emissions and releases to soil Treat air emission to provide a typical removal efficiency of (%): If there is no discharge to domestic sewage treatment plant, Treat onsite wastewater (prior to receiving water discharge) to provide the required emoval efficiency of (%): If discharging to domestic sewage treatment plant, provide the required onsite wastewater removal efficiency of >= (%) Treat soil emission to provide a typical removal efficiency of (%): Common practices vary across sites thus conservative process release estimates used. If discharging to domestic sewage treatment plant, no onsite wastewater treatment required. Organisational measures to prevent/limit release from site Do not apply industrial sludge to natural soils. Sludge should be incinerated, contained or reclaimed. Conditions and measures related to municipal sewage treatment plant (m³/d) Degradation effectiveness (%) 95.7 Conditions and measures related to external treatment of waste for disposal External treatment and disposal of waste should comply with applicable local and/or national regulations.						
Fraction of Regional tonnage used locally: tons/year 2.0E-03 Annual site tonnage (tons/year): 62,000 Average daily use (kg/day) 210,000 Environment factors not influenced by risk management Flow rate of receiving surface water (m³/d): Not defined (default = 18,000) Local freshwater dilution factor: 10 Local marine water dilution factor: 100 Operational conditions Emission days (days/year): 300 Release fraction to air from process (initial release prior to RMM): 1.0E-03 Release fraction to soil from process (initial release prior to RMM): 1.0E-05 Release fraction to soil from process (initial release prior to RMM): 1.0E-05 Release fraction to positions and measures to reduce or limit discharges, air emissions and releases to soil Treat air emission to provide a typical removal efficiency of (%): 90 If there is no discharge to domestic sewage treatment plant, Treat onsite wastewater (prior to receiving water discharge) to provide the required onsite wastewater removal efficiency of >= (%) If discharging to domestic sewage treatment plant, provide the required onsite wastewater removal efficiency of >= (%) Common practices vary across sites thus conservative process release estimates used. If discharging to domestic sewage treatment plant, no onsite wastewater treatment required. Organisational measures to prevent/limit release from site Do not apply industrial sludge to natural soils. Sludge should be incinerated, contained or reclaimed. Conditions and measures related to municipal sewage treatment plant Size of municipal sewage system/treatment plant (m³/d) 2000 Degradation effectiveness (%) 95.7 Conditions and measures related to external treatment of waste for disposal External treatment and disposal of waste should comply with applicable local and/or national regulations.	Fraction of EU tonnage used in region:					
Annual site tonnage (tons/year): Average daily use (kg/day) Zenvironment factors not influenced by risk management Flow rate of receiving surface water (m³/d): Local freshwater dilution factor: Local marine water dilution factor: Local marine water dilution factor: Local marine water dilution factor: Deprational conditions Emission days (days/year): Release fraction to air from process (initial release prior to RMM): Release fraction to soil from process (initial release prior to RMM): Release fraction to soil from process (initial release prior to RMM): 1.0E-03 Release fraction to soil from process (initial release prior to RMM): 1.0E-05 Technical onsite conditions and measures to reduce or limit discharges, air emissions and releases to soil Treat air emission to provide a typical removal efficiency of (%): If there is no discharge to domestic sewage treatment plant, Treat onsite wastewater (prior to receiving water discharge) to provide the required onsite wastewater removal efficiency of >= (%) If discharging to domestic sewage treatment plant, provide the required onsite wastewater removal efficiency of >= (%) Common practices vary across sites thus conservative process release estimates used. If discharging to domestic sewage treatment plant, no onsite wastewater treatment required. Organisational measures to prevent/limit release from site Do not apply industrial sludge to natural soils. Sludge should be incinerated, contained or reclaimed. Conditions and measures related to municipal sewage treatment plant (m³/d) Degradation effectiveness (%) Pegradation effectiveness (%) Pegradation effectiveness (%) Pegradation effectiveness (%) Po on and poly industrial sludge to natural soils. Sludge should comply with applicable local and/or national regulations. Substance release quantities after risk management measures			3.1E+06			
Average daily use (kg/day) Environment factors not influenced by risk management Flow rate of receiving surface water (m³/d): Local freshwater dilution factor: 10 Operational conditions Emission days (days/year): Release fraction to air from process (initial release prior to RMM): Release fraction to wastewater from process (initial release prior to RMM): Release fraction to soil from process (initial release prior to RMM): Release fraction to soil from process (initial release prior to RMM): Release fraction to soil from process (initial release prior to RMM): Release fraction to soil from process (initial release prior to RMM): Release fraction to soil from process (initial release prior to RMM): Release fraction to soil from process (initial release prior to RMM): Release fraction to soil from process (initial release prior to RMM): Release fraction to soil from process (initial release prior to RMM): 1.0E-03 Release fraction to provide a typical removal efficiency of (%): 90 If there is no discharge to domestic sewage treatment plant, Treat onsite wastewater (prior to receiving water discharge) to provide the required onsite wastewater removal efficiency of >= (%) Treat soil emission to provide a typical removal efficiency of (%): 0 Common practices vary across sites thus conservative process release estimates used. If discharging to domestic sewage treatment plant, no onsite wastewater treatment required. Organisational measures to prevent/limit release from site Do not apply industrial sludge to natural soils. Sludge should be incinerated, contained or reclaimed. Conditions and measures related to municipal sewage treatment plant Size of municipal sewage system/treatment plant (m³/d) 2000 Degradation effectiveness (%) 95.7 Conditions and measures related to external treatment of waste for disposal External treatment and disposal of waste should comply with applicable local and/or national regulations.	Fraction of Regional tonnage used locally: tons/year		2.0E-03			
Environment factors not influenced by risk management Flow rate of receiving surface water (m³/d): Not defined (default = 18,000)	<u> </u>		62,000			
Flow rate of receiving surface water (m³/d): Not defined (default = 18,000)			210,000			
Local freshwater dilution factor: Local marine water dilution factor: 100 Operational conditions Emission days (days/year): Release fraction to air from process (initial release prior to RMM): Release fraction to wastewater from process (initial release prior to RMM): Release fraction to soil from process (initial release prior to RMM): Release fraction to soil from process (initial release prior to RMM): Release fraction to soil from process (initial release prior to RMM): Release fraction to soil from process (initial release prior to RMM): Release fraction to soil from process (initial release prior to RMM): Release fraction to soil from process (initial release prior to RMM): 1.0E-05 Technical onsite conditions and measures to reduce or limit discharges, air emissions and releases to soil Treat air emission to provide a typical removal efficiency of (%): If there is no discharge to domestic sewage treatment plant, Treat onsite wastewater (prior to receiving water discharge) to provide the required onsite wastewater semoval efficiency of >= (%) If discharging to domestic sewage treatment plant, provide the required onsite wastewater removal efficiency of >= (%) Treat soil emission to provide a typical removal efficiency of (%): Common practices vary across sites thus conservative process release estimates used. If discharging to domestic sewage treatment plant, no onsite wastewater treatment required. Organisational measures to prevent/limit release from site Do not apply industrial sludge to natural soils. Sludge should be incinerated, contained or reclaimed. Conditions and measures related to municipal sewage treatment plant Size of municipal sewage system/treatment plant (m³/d) Degradation effectiveness (%) 95.7 Conditions and measures related to external treatment of waste for disposal External treatment and disposal of waste should comply with applicable local and/or national regulations. Substance release quantities after risk management measures		ement				
Local marine water dilution factor: 100 Operational conditions Emission days (days/year): 300 Release fraction to air from process (initial release prior to RMM): 1.0E-03 Release fraction to sair from process (initial release prior to RMM): 1.0E-05 Release fraction to soil from process (initial release prior to RMM): 1.0E-05 Release fraction to soil from process (initial release prior to RMM): 1.0E-05 Release fraction to soil from process (initial release prior to RMM): 1.0E-05 Release fraction to soil from process (initial release prior to RMM): 1.0E-05 Release fraction to soil from process (initial release prior to RMM): 1.0E-05 Release fraction to soil from process (initial release prior to RMM): 1.0E-05 Release fraction to soil from process (initial release prior to RMM): 1.0E-05 Release fraction to soil from process (initial release prior to RMM): 1.0E-05 Release fraction to soil from process (initial release prior to RMM): 1.0E-05 Release fraction to soil from process (initial release prior to RMM): 1.0E-05 Release fraction to soil from process (initial release prior to RMM): 1.0E-05 Release fraction to soil from process (initial release prior to RMM): 1.0E-05 Release fraction to soil from process (initial release prior to RMM): 1.0E-05 Release fraction to soil from process (initial release prior to RMM): 1.0E-05 Release fraction to soil from process (initial release prior to RMM): 1.0E-05 Release fraction to soil from process (initial release prior to RMM): 1.0E-05 Release fraction to soil from process (initial release prior to RMM): 1.0E-05 Release fraction to soil from process (initial release prior to RMM): 1.0E-05 Release fraction to soil from process (initial release prior to RMM): 1.0E-05 Release fraction to soil from process (initial release prior to RMM): 1.0E-05 Release fraction to soil from process (intitial release prior to RMM): 1.0E-05 1.0E-0	Flow rate of receiving surface water (m³/d):		Not define	d (default = 18,000)		
Operational conditions Emission days (days/year): 300 Release fraction to air from process (initial release prior to RMM): 1.0E-03 Release fraction to wastewater from process (initial release prior to RMM): 1.0E-05 Release fraction to soil from process (initial release prior to RMM): 1.0E-05 Release fraction to soil from process (initial release prior to RMM): 1.0E-05 Technical onsite conditions and measures to reduce or limit discharges, air emissions and releases to soil Treat air emission to provide a typical removal efficiency of (%): 90 If there is no discharge to domestic sewage treatment plant, Treat onsite wastewater (prior to receiving water discharge) to provide the required onsite wastewater emoval efficiency of (%): 0 If discharging to domestic sewage treatment plant, provide the required onsite wastewater removal efficiency of >= (%) Treat soil emission to provide a typical removal efficiency of (%): 0 Common practices vary across sites thus conservative process release estimates used. If discharging to domestic sewage treatment plant, no onsite wastewater treatment required. Organisational measures to prevent/limit release from site Do not apply industrial sludge to natural soils. Sludge should be incinerated, contained or reclaimed. Conditions and measures related to municipal sewage treatment plant Size of municipal sewage system/treatment plant (m³/d) 2000 Degradation effectiveness (%) 95.7 Conditions and measures related to external treatment of waste for disposal External treatment and disposal of waste should comply with applicable local and/or national regulations. Substance release quantities after risk management measures	Local freshwater dilution factor:		10			
Emission days (days/year): Release fraction to air from process (initial release prior to RMM): Release fraction to wastewater from process (initial release prior to RMM): Release fraction to soil from process (initial release prior to RMM): Release fraction to soil from process (initial release prior to RMM): 1.0E-05 Technical onsite conditions and measures to reduce or limit discharges, air emissions and releases to soil Treat air emission to provide a typical removal efficiency of (%): 90 If there is no discharge to domestic sewage treatment plant, Treat onsite wastewater (prior to receiving water discharge) to provide the required removal efficiency of (%): If discharging to domestic sewage treatment plant, provide the required onsite wastewater removal efficiency of >= (%) Treat soil emission to provide a typical removal efficiency of (%): Common practices vary across sites thus conservative process release estimates used. If discharging to domestic sewage treatment plant, no onsite wastewater treatment required. Organisational measures to prevent/limit release from site Do not apply industrial sludge to natural soils. Sludge should be incinerated, contained or reclaimed. Conditions and measures related to municipal sewage treatment plant Size of municipal sewage system/treatment plant (m ^(g)) Degradation effectiveness (%) Conditions and measures related to external treatment of waste for disposal External treatment and disposal of waste should comply with applicable local and/or national regulations. Substance release quantities after risk management measures	Local marine water dilution factor:		100			
Release fraction to air from process (initial release prior to RMM): Release fraction to wastewater from process (initial release prior to RMM): Release fraction to soil from process (initial release prior to RMM): Release fraction to soil from process (initial release prior to RMM): Release fraction to soil from process (initial release prior to RMM): Release fraction to soil from process (initial release prior to RMM): Release fraction to soil from process (initial release prior to RMM): Release fraction to soil from process (initial release prior to RMM): 1.0E-05 Release fraction to soil from process (initial release prior to RMM): 1.0E-05 Release fraction to soil from process (initial release prior to RMM): 1.0E-05 Release fraction to soil from process (initial release from site wastewater emission to provide a typical removal efficiency of (%): If there is no discharge to domestic sewage treatment plant, Treat onsite wastewater removal efficiency of provide the required onsite wastewater removal efficiency of provide the required onsite wastewater removal efficiency of provide the required onsite wastewater treatment required. Common practices vary across sites thus conservative process release estimates used. If discharging to domestic sewage treatment plant, no onsite wastewater treatment required. Organisational measures to prevent/limit release from site Do not apply industrial sludge to natural soils. Sludge should be incinerated, contained or reclaimed. Conditions and measures related to municipal sewage treatment plant Size of municipal sewage system/treatment plant (m³/d) Degradation effectiveness (%) Conditions and measures related to external treatment of waste for disposal External treatment and disposal of waste should comply with applicable local and/or national regulations. Substance release quantities after risk management measures						
Release fraction to wastewater from process (initial release prior to RMM): Release fraction to soil from process (initial release prior to RMM): 1.0E-05 Technical onsite conditions and measures to reduce or limit discharges, air emissions and releases to soil Treat air emission to provide a typical removal efficiency of (%): If there is no discharge to domestic sewage treatment plant, Treat onsite wastewater (prior to receiving water discharge) to provide the required removal efficiency of (%): If discharging to domestic sewage treatment plant, provide the required onsite wastewater removal efficiency of >= (%) Treat soil emission to provide a typical removal efficiency of (%): Common practices vary across sites thus conservative process release estimates used. If discharging to domestic sewage treatment plant, no onsite wastewater treatment required. Organisational measures to prevent/limit release from site Do not apply industrial sludge to natural soils. Sludge should be incinerated, contained or reclaimed. Conditions and measures related to municipal sewage treatment plant Size of municipal sewage system/treatment plant (m³/d) Degradation effectiveness (%) Conditions and measures related to external treatment of waste for disposal External treatment and disposal of waste should comply with applicable local and/or national regulations. Substance release quantities after risk management measures						
Release fraction to soil from process (initial release prior to RMM): Technical onsite conditions and measures to reduce or limit discharges, air emissions and releases to soil Treat air emission to provide a typical removal efficiency of (%): If there is no discharge to domestic sewage treatment plant, Treat onsite wastewater (prior to receiving water discharge) to provide the required onsite wastewater sewage treatment plant, provide the required onsite wastewater removal efficiency of (%): If discharging to domestic sewage treatment plant, provide the required onsite wastewater removal efficiency of (%): Treat soil emission to provide a typical removal efficiency of (%): Common practices vary across sites thus conservative process release estimates used. If discharging to domestic sewage treatment plant, no onsite wastewater treatment required. Organisational measures to prevent/limit release from site Do not apply industrial sludge to natural soils. Sludge should be incinerated, contained or reclaimed. Conditions and measures related to municipal sewage treatment plant Size of municipal sewage system/treatment plant (m³/d) Degradation effectiveness (%) Conditions and measures related to external treatment of waste for disposal External treatment and disposal of waste should comply with applicable local and/or national regulations. Substance release quantities after risk management measures						
Technical onsite conditions and measures to reduce or limit discharges, air emissions and releases to soil Treat air emission to provide a typical removal efficiency of (%): If there is no discharge to domestic sewage treatment plant, Treat onsite wastewater (prior to receiving water discharge) to provide the required removal efficiency of (%): If discharging to domestic sewage treatment plant, provide the required onsite wastewater removal efficiency of >= (%) Treat soil emission to provide a typical removal efficiency of (%): Common practices vary across sites thus conservative process release estimates used. If discharging to domestic sewage treatment plant, no onsite wastewater treatment required. Organisational measures to prevent/limit release from site Do not apply industrial sludge to natural soils. Sludge should be incinerated, contained or reclaimed. Conditions and measures related to municipal sewage treatment plant Size of municipal sewage system/treatment plant (m³/d) Degradation effectiveness (%) Conditions and measures related to external treatment of waste for disposal External treatment and disposal of waste should comply with applicable local and/or national regulations. Substance release quantities after risk management measures						
Treat air emission to provide a typical removal efficiency of (%): If there is no discharge to domestic sewage treatment plant, Treat onsite wastewater (prior to receiving water discharge) to provide the required removal efficiency of (%): If discharging to domestic sewage treatment plant, provide the required onsite wastewater removal efficiency of >= (%) Treat soil emission to provide a typical removal efficiency of (%): Common practices vary across sites thus conservative process release estimates used. If discharging to domestic sewage treatment plant, no onsite wastewater treatment required. Organisational measures to prevent/limit release from site Do not apply industrial sludge to natural soils. Sludge should be incinerated, contained or reclaimed. Conditions and measures related to municipal sewage treatment plant Size of municipal sewage system/treatment plant (m³/d) Degradation effectiveness (%) Degradation effectiveness (%) External treatment and disposal of waste should comply with applicable local and/or national regulations. Substance release quantities after risk management measures				no and valence to sail		
If there is no discharge to domestic sewage treatment plant, Treat onsite wastewater (prior to receiving water discharge) to provide the required removal efficiency of (%): If discharging to domestic sewage treatment plant, provide the required onsite wastewater removal efficiency of >= (%) Treat soil emission to provide a typical removal efficiency of (%): Common practices vary across sites thus conservative process release estimates used. If discharging to domestic sewage treatment plant, no onsite wastewater treatment required. Organisational measures to prevent/limit release from site Do not apply industrial sludge to natural soils. Sludge should be incinerated, contained or reclaimed. Conditions and measures related to municipal sewage treatment plant Size of municipal sewage system/treatment plant (m³/d) Degradation effectiveness (%) Conditions and measures related to external treatment of waste for disposal External treatment and disposal of waste should comply with applicable local and/or national regulations. Substance release quantities after risk management measures				ns and releases to soli		
wastewater (prior to receiving water discharge) to provide the required removal efficiency of (%): If discharging to domestic sewage treatment plant, provide the required onsite wastewater removal efficiency of >= (%) Treat soil emission to provide a typical removal efficiency of (%): Common practices vary across sites thus conservative process release estimates used. If discharging to domestic sewage treatment plant, no onsite wastewater treatment required. Organisational measures to prevent/limit release from site Do not apply industrial sludge to natural soils. Sludge should be incinerated, contained or reclaimed. Conditions and measures related to municipal sewage treatment plant Size of municipal sewage system/treatment plant (m³/d) Degradation effectiveness (%) Degradation effectiveness (%) External treatment and disposal of waste should comply with applicable local and/or national regulations. Substance release quantities after risk management measures			90			
removal efficiency of (%): If discharging to domestic sewage treatment plant, provide the required onsite wastewater removal efficiency of >= (%) Treat soil emission to provide a typical removal efficiency of (%): Common practices vary across sites thus conservative process release estimates used. If discharging to domestic sewage treatment plant, no onsite wastewater treatment required. Organisational measures to prevent/limit release from site Do not apply industrial sludge to natural soils. Sludge should be incinerated, contained or reclaimed. Conditions and measures related to municipal sewage treatment plant Size of municipal sewage system/treatment plant (m³/d) Degradation effectiveness (%) Conditions and measures related to external treatment of waste for disposal External treatment and disposal of waste should comply with applicable local and/or national regulations. Substance release quantities after risk management measures			0			
If discharging to domestic sewage treatment plant, provide the required onsite wastewater removal efficiency of >= (%) Treat soil emission to provide a typical removal efficiency of (%): Common practices vary across sites thus conservative process release estimates used. If discharging to domestic sewage treatment plant, no onsite wastewater treatment required. Organisational measures to prevent/limit release from site Do not apply industrial sludge to natural soils. Sludge should be incinerated, contained or reclaimed. Conditions and measures related to municipal sewage treatment plant Size of municipal sewage system/treatment plant (m³/d) Degradation effectiveness (%) Degradation effectiveness (%) External treatment and disposal of waste should comply with applicable local and/or national regulations. Substance release quantities after risk management measures		lae trie requirea	U			
onsite wastewater removal efficiency of >= (%) Treat soil emission to provide a typical removal efficiency of (%): Common practices vary across sites thus conservative process release estimates used. If discharging to domestic sewage treatment plant, no onsite wastewater treatment required. Organisational measures to prevent/limit release from site Do not apply industrial sludge to natural soils. Sludge should be incinerated, contained or reclaimed. Conditions and measures related to municipal sewage treatment plant Size of municipal sewage system/treatment plant (m³/d) Degradation effectiveness (%) 95.7 Conditions and measures related to external treatment of waste for disposal External treatment and disposal of waste should comply with applicable local and/or national regulations. Substance release quantities after risk management measures	, , ,	vide the required				
Common practices vary across sites thus conservative process release estimates used. If discharging to domestic sewage treatment plant, no onsite wastewater treatment required. Organisational measures to prevent/limit release from site Do not apply industrial sludge to natural soils. Sludge should be incinerated, contained or reclaimed. Conditions and measures related to municipal sewage treatment plant Size of municipal sewage system/treatment plant (m³/d) 2000 Degradation effectiveness (%) 95.7 Conditions and measures related to external treatment of waste for disposal External treatment and disposal of waste should comply with applicable local and/or national regulations. Substance release quantities after risk management measures		vide tile required	0			
wastewater treatment required. Organisational measures to prevent/limit release from site Do not apply industrial sludge to natural soils. Sludge should be incinerated, contained or reclaimed. Conditions and measures related to municipal sewage treatment plant Size of municipal sewage system/treatment plant (m³/d) 2000 Degradation effectiveness (%) 95.7 Conditions and measures related to external treatment of waste for disposal External treatment and disposal of waste should comply with applicable local and/or national regulations. Substance release quantities after risk management measures	Treat soil emission to provide a typical removal efficien	cy of (%):	0			
Organisational measures to prevent/limit release from site Do not apply industrial sludge to natural soils. Sludge should be incinerated, contained or reclaimed. Conditions and measures related to municipal sewage treatment plant Size of municipal sewage system/treatment plant (m³/d) 2000 Degradation effectiveness (%) 95.7 Conditions and measures related to external treatment of waste for disposal External treatment and disposal of waste should comply with applicable local and/or national regulations. Substance release quantities after risk management measures		process release estimat	es used. If	discharging to domestic sewage treatment plant, no onsite		
Do not apply industrial sludge to natural soils. Sludge should be incinerated, contained or reclaimed. Conditions and measures related to municipal sewage treatment plant Size of municipal sewage system/treatment plant (m³/d) 2000 Degradation effectiveness (%) 95.7 Conditions and measures related to external treatment of waste for disposal External treatment and disposal of waste should comply with applicable local and/or national regulations. Substance release quantities after risk management measures		om site				
Conditions and measures related to municipal sewage treatment plant Size of municipal sewage system/treatment plant (m³/d) 2000 Degradation effectiveness (%) 95.7 Conditions and measures related to external treatment of waste for disposal External treatment and disposal of waste should comply with applicable local and/or national regulations. Substance release quantities after risk management measures			ntained or re	eclaimed		
Size of municipal sewage system/treatment plant (m³/d) Degradation effectiveness (%) Conditions and measures related to external treatment of waste for disposal External treatment and disposal of waste should comply with applicable local and/or national regulations. Substance release quantities after risk management measures						
Degradation effectiveness (%) Conditions and measures related to external treatment of waste for disposal External treatment and disposal of waste should comply with applicable local and/or national regulations. Substance release quantities after risk management measures	·	·	2000			
Conditions and measures related to external treatment of waste for disposal External treatment and disposal of waste should comply with applicable local and/or national regulations. Substance release quantities after risk management measures		,	95.7			
External treatment and disposal of waste should comply with applicable local and/or national regulations. Substance release quantities after risk management measures		Conditions and measures related to external treatment of waste for disposal				
Substance release quantities after risk management measures	External treatment and disposal of waste should comply with applicable local and/or national regulations.					
		• • • • • • • • • • • • • • • • • • • •		-		
Maximum allowable site tonnage (MSafe) based on release following total wastewater treatment removal (kg/d): 530,0000						

3. Exposure estimation and reference to its source

3.1 Human exposure prediction

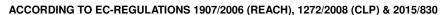
Exposure assessment (method/calculation model)

ECETOC TRA (benzene content)

	Inha	lation	Der	Combined	
Process category [PROC]	inhalation exposure (mg/m³)	Risk characterisation ratio (RCR)	dermal exposure (mg/kg bw/day)	Risk characterisation ratio (RCR)	Risk characterisation ratio (RCR)
PROC1	0.00	0.00	0.03	0.15	0.15
PROC2	0.50	0.50	0.03	0.12	0.62
PROC2 (Storage)	0.35	0.35	0.14	0.57	0.94
PROC3	0.70	0.70	0.03	0.15	0.85
PROC3 (Sampling)	0.05	0.05	0.03	0.15	0.20
PROC8a (Maintenance)	0.25	0.25	0.14	0.57	0.84

Page: 13 of 26

Revision: 4.1 Date: 10.06.2019





PRO (Bu		0.15	0.07	0.30	0.45
PRO	C15 0.05	0.05	0.00	0.01	0.06

3.2 Environmental exposure prediction

Exposure assessment (method/calculation model)

The Hydrocarbon Block Method has been used to calculate environmental exposure with the Petrorisk model.

Naphtha (petroleum), full-range straight-run is a hydrocarbon UVCB. The hydrocarbon block method is used in PETRORISK to calculate the PEC of each group of components in the substance. These are used to estimate the environmental risk for the substance As the model assumes fractionation before entering the environment, the PEC is not of the substance as manufactured but is a some of the constituents expected to be present in the environmental compartment.

Environmental exposure	STP	freshwater	marine water	Soil	freshwater sediment	marine sediment
Predicted Environmental Exposure (PEC)	4.6E-03 mg/L	3.6E-03 mg/L	4.6E-05 mg/L	1,68E-4 mg/kg ww	0.15 mg/kg ww	4.6E-03 mg/kg ww
Risk characterisation ratio (RCR)	2.8E-04	1.2E-02	1.3E-04	2.3E-05	6.0E-03	1.9E-04

Human exposure prediction:

Route of Exposure	Exposure (μg/kg ⁻¹ day ⁻¹)	Risk characterisation ratio (RCR)
Oral	3.9	3.9E-02
Inhalation	0.68	7.3E-04

4.0 Evaluation guidance to downstream user				
For scaling see	Where other Risk Management Measures/Operational Conditions are adopted, then users she risks are managed to at least equivalent levels. Available hazard data do not support the need for a DNEL to be established for other health eff Further details on scaling and control technologies are provided in SpERC factsheet (http://cefor-industries-libraries.html). Exposure calculated for benzene and assumes that the substance contains 1 % benzene. A may be possible if the batch contains < 1 % benzene			
Exposure assessment	Worker ECETOC TRA			
instrument/tool/method	Environment The Hydrocarbon Block Method has been used to calculate er exposure with the Petrorisk model.			

Page: 14 of 26

Revision: 4.1 Date: 10.06.2019

ACCORDING TO EC-REGULATIONS 1907/2006 (REACH), 1272/2008 (CLP) & 2015/830



Exposure Scenario 2 – Formulation and (re)packing of Naphtha (petroleum), full-range straight-run (0 – 1 % benzene content)

1.0 Contributing Scenarios	
Sector of uses SU	SU3 Industrial uses: Uses of substances as such or in preparations at industrial sites SU10 Formulation [mixing] of preparations and/or re-packaging (excluding alloys)
Process category [PROC]	PROC1 PROC2 PROC2 (Storage) PROC3 (Sampling) PROC8a (Maintenance) PROC8b (Bulk) PROC8b (Drum/batch transfers) PROC15
Chemical product category [PC]	Not applicable
Article Categories [AC]	Not applicable
Environmental release categories [ERC]	ERC2
Specific Environmental Release Categories SPERC	ESVOC SpERC 2.2.v1

2.0 Operational conditions and risk management measures					
2.1 Control of worker exposure	.1 Control of worker exposure				
Product characteristics	roduct characteristics				
Physical form of product	Liquid with high volatility.	Liquid with high volatility.			
Concentration of substance in product	Covers concentrations up	Covers concentrations up to 100% (≤ 1 % benzene content)			
Human factors not influenced by risk manage	uman factors not influenced by risk management				
Potential exposure area	Not defined	Not defined			
Frequency and duration of use	Frequency and duration of use				
Exposure duration per day	Covers daily exposures u	p to 8 hours (unless stated differently).			
Frequency of use (days per year)	300				
Other operational conditions affecting work	Other operational conditions affecting worker exposure				
Area of use	PROC3	Outdoor			
Area or use	All other PROC's	Not defined (default = Indoor)			
Characteristics of the surroundings	Not defined	Not defined			

General measures applicable to all activities

Assumes a good basic standard of occupational hygiene is implemented. Assumes activities are at ambient temperature (unless stated differently).

General measures (skin irritants)

Avoid direct skin contact with product. Identify potential areas for indirect skin contact. Wear gloves (tested to EN374) if hand contact with substance likely. Clean up contamination/spills as soon as they occur. Wash off any skin contamination immediately. Provide basic employee training to prevent/minimise exposures and to report any skin problems that may develop.

General measures (carcinogens)

Consider technical advances and process upgrades (including automation) for the elimination of releases. minimise exposure using measures such as closed systems, dedicated facilities and suitable general/local exhaust ventilation. Drain down systems and clear transfer lines prior to breaking containment. Clean/flush equipment, where possible, prior to maintenance Where there is potential for exposure: restrict access to authorised persons; provide specific activity training to operators to minimise exposures; wear suitable gloves and coveralls to prevent skin contamination; wear respiratory protection when its use is identified for certain contributing scenario; clear up spills immediately and dispose of waste safely. Ensure safe systems of work or equivalent arrangements are in place to manage risks. Regularly inspect, test and maintain all control measures. Consider the need for risk based health surveillance.

The state of the s				
Technical conditions of use				
PROC1, PROC2, PROC2 (Storage), PROC3	Handle substance within a closed system.			
PROC3 (Sampling)	Sample via a closed loop or other system to avoid exposure. (Efficiency of at least 95 %)			
PROC8b (Bulk), PROC8b (Drum/batch transfers)	Ensure material transfers are under containment or extract ventilation. (Efficiency of at least 97 %)			
PROC15	Use fume cupboard. (Efficiency of at least 90 %)			
Organisational measures				
	Drain down and flush system prior to equipment break-in or maintenance. Retain drain			
PROC8a (Maintenance)	downs in sealed storage pending disposal or for subsequent recycle. Clear spills			
	immediately. (Efficiency of at least 90 %)			
Risk management measures related to human he	alth			
Respiratory protection	No special measures are required	i.		
	DD000 DD000 (0t-11-11)	Wear suitable gloves tested to EN374. (Efficiency of at		
Hand and/an Olde masteration	PROC2, PROC2 (Storage)	least 80 %)		
Hand and/or Skin protection	PROC8a (Maintenance)	Wear chemically resistant gloves (tested to EN374) in combination with 'basic' employee training. (Efficiency of		

Page: 15 of 26


3. Exposure estimation and reference to its source

Exposure assessment (method/calculation model)

transfers)

3.1 Human exposure prediction

Revision: 4.1 Date: 10.06.2019





			at least 90 %)		
Eye Protection	No special measures are required.				
Other operational conditions affecting worker exposure					
Wear suitable coveralls to prevent exposure to the skin. Clear transfer lines prior to de-coupling. Avoid dip sampling.					
2.2 Control of environmental exposure					
Amounts used					
Fraction of EU tonnage used in region:		0.1			
Regional use tonnage (tons/year):		4.0E+05			
Fraction of Regional tonnage used locally: (tons/year)		7.4E-02			
Annual site tonnage (tons/year):		3.0E+04			
Average daily use (kg/day):		1.0E+05			
Environment factors not influenced by risk manage	ement				
Flow rate of receiving surface water (m³/d):		Not define	d (default = 18,000)		
Local freshwater dilution factor:		10			
Local marine water dilution factor:		100			
Operational conditions					
Emission days (days/year):		300			
Release fraction to air from process (initial release prior to RMM):		2.5E-02			
Release fraction to wastewater from process (initial release prior to RMM):			1.1E-03 1.0E-04		
Release fraction to soil from process (initial release prior to RMM):					
Technical onsite conditions and measures to redu			ns and releases to soil		
Treat air emission to provide a typical removal efficience		0			
If there is no discharge to domestic sewage treatment		95.3			
wastewater (prior to receiving water discharge) to prov	ride the required				
removal efficiency of (%):					
If discharging to domestic sewage treatment plant, pro	vide the required	0			
onsite wastewater removal efficiency of >= (%)		U			
Treat soil emission to provide a typical removal efficier	, ,	0			
wastewater treatment required.	Common practices vary across sites thus conservative process release estimates used. If discharging to domestic sewage treatment plant, no onsite wastewater treatment required.				
Organisational measures to prevent/limit release from site					
o not apply industrial sludge to natural soils. Sludge should be incinerated, contained or reclaimed.					
nditions and measures related to municipal sewage treatment plant					
Size of municipal sewage system/treatment plant (m³/o					
Degradation effectiveness (%)		95.7			
Conditions and measures related to external treatment					
External treatment and disposal of waste should comp	7 11	nd/or nation	al regulations.		
Substance release quantities after risk management					
Maximum allowable site tonnage (MSafe) based on re wastewater treatment removal (kg/d):	lease following total	1.1E+05			

	Inhalation		Der	Dermal		
Process category [PROC]	inhalation exposure (mg/m³)	Risk characterisation ratio (RCR)	dermal exposure (mg/kg bw/day)	Risk characterisation ratio (RCR)	Risk characterisation ratio (RCR)	
PROC1	0.00	0.00	0.03	0.15	0.15	
PROC2	0.50	0.50	0.03	0.12	0.62	
PROC2 (Storage)	0.50	0.50	0.03	0.12	0.62	
PROC3	0.70	0.70	0.03	0.15	0.85	
PROC3 (Sampling)	0.05	0.05	0.03	0.15	0.20	
PROC8a (Maintenance)	0.25	0.25	0.14	0.59	0.84	
PROC8b (Bulk)	0.05	0.05	0.07	0.30	0.35	
PROC8b (Drum/batch	0.05	0.05	0.07	0.30	0.35	

ECETOC TRA (benzene content)

Page: 16 of 26

Revision: 4.1 Date: 10.06.2019

ACCORDING TO EC-REGULATIONS 1907/2006 (REACH), 1272/2008 (CLP) & 2015/830



	PROC15	0.05 0.05	0.00	0.01	0.06
--	--------	-----------	------	------	------

3.2 Environmental exposure prediction

Exposure assessment (method/calculation model)

The Hydrocarbon Block Method has been used to calculate environmental exposure with the Petrorisk model.

Naphtha (petroleum), full-range straight-run is a hydrocarbon UVCB. The hydrocarbon block method is used in PETRORISK to calculate the PEC of each group of components in the substance. These are used to estimate the environmental risk for the substance As the model assumes fractionation before entering the environment, the PEC is not of the substance as manufactured but is a some of the constituents expected to be present in the environmental compartment.

Environmental exposure	STP	freshwater	marine water	Soil	freshwater sediment	marine sediment
Predicted Environmental Exposure (PEC)	2.4 mg/L	0.24 mg/L	2.4E-02 mg/L	1.67E-03 mg/kg ww	9.4E-01 mg/kg ww	9.4E-02 mg/kg ww
Risk characterisation ratio (RCR)	0.14	0.66	0.066	4.6E-03	0.91	0.091

Human exposure prediction:

Route of Exposure	Exposure (μg/kg ⁻¹ day ⁻¹)	Risk characterisation ratio (RCR)
Oral	9.8	0.098
Inhalation	1700	0.18

4.0 Evaluation guidance to downstream user			
For scaling see	risks are managed to at least Available hazard data do not Further details on scaling an for-industries-libraries.html). Exposure calculated for ben	Where other Risk Management Measures/Operational Conditions are adopted, then users should ensure that risks are managed to at least equivalent levels. Available hazard data do not support the need for a DNEL to be established for other health effects. Further details on scaling and control technologies are provided in SpERC factsheet (http://cefic.org/en/reach-	
Exposure assessment	Worker	ECETOC TRA	
instrument/tool/method	Environment	The Hydrocarbon Block Method has been used to calculate environmental exposure with the Petrorisk model.	

Page: 17 of 26

Revision: 4.1 Date: 10.06.2019

ACCORDING TO EC-REGULATIONS 1907/2006 (REACH), 1272/2008 (CLP) & 2015/830



Exposure Scenario 3 – Use of Naphtha (petroleum), full-range straight-run (0 – 1 % benzene content) as a fuel-Industrial

1.0 Contributing Scenarios	
Sector of uses SU	SU3 Industrial uses: Uses of substances as such or in preparations at industrial sites
Process category [PROC]	PROC1 PROC2 PROC2 (Storage) PROC3 PROC8a (Maintenance) PROC8b (Bulk) PROC8b (Drum/batch transfers) PROC8b (refuelling) PROC8b (refuelling aircraft) PROC16 PROC16 (Additive)
Chemical product category [PC]	Not applicable
Article Categories [AC]	Not applicable
Environmental release categories [ERC]	ERC7
Specific Environmental Release Categories SPERC	ESVOC SpERC 7.12a.v1

2.0 Operational conditions and risk management measures					
2.1 Control of worker exposure					
Product characteristics					
Physical form of product	Liquid with high volatility.				
Concentration of substance in product	Covers concentrations up	to 100% (≤ 1 % benzene content)			
Human factors not influenced by risk management					
Potential exposure area	Not defined	Not defined			
Frequency and duration of use					
Exposure duration per day	Covers daily exposures up	Covers daily exposures up to 8 hours (unless stated differently).			
Frequency of use (days per year)	300	300			
Other operational conditions affecting work	er exposure				
Area of use	PROC3	Outdoor			
Area of use	All other PROC's	Not defined (default = Indoor)			
Characteristics of the surroundings	Not defined				
	<u>-</u>	·			

General measures applicable to all activities

Assumes a good basic standard of occupational hygiene is implemented. Assumes activities are at ambient temperature (unless stated differently).

General measures (skin irritants)

Avoid direct skin contact with product. Identify potential areas for indirect skin contact. Wear gloves (tested to EN374) if hand contact with substance likely. Clean up contamination/spills as soon as they occur. Wash off any skin contamination immediately. Provide basic employee training to prevent/minimise exposures and to report any skin problems that may develop.


General measures (carcinogens)

Consider technical advances and process upgrades (including automation) for the elimination of releases. minimise exposure using measures such as closed systems, dedicated facilities and suitable general/local exhaust ventilation. Drain down systems and clear transfer lines prior to breaking containment. Clean/flush equipment, where possible, prior to maintenance Where there is potential for exposure: restrict access to authorised persons; provide specific activity training to operators to minimise exposures; wear suitable gloves and coveralls to prevent skin contamination; wear respiratory protection when its use is identified for certain contributing scenario; clear up spills immediately and dispose of waste safely. Ensure safe systems of work or equivalent arrangements are in place to manage risks. Regularly inspect, test and maintain all control measures. Consider the need for risk based health surveillance.

Technical conditions of use			
PROC1, PROC2, PROC2 (Storage), PROC3, PROC16, PROC16 (Additive)	Handle substance within a closed system.		
PROC8b (Bulk), PROC8b (Drum/batch transfers), PROC8b (refuelling), PROC8b (refuelling aircraft)	Ensure material transfers are under containment or extract ventilation. (Efficiency of at least 90 %)		
Organisational measures			
PROC8a (Maintenance)	Drain down and flush system prior to equipment break-in or maintenance. Retain drain downs in sealed storage pending disposal or for subsequent recycle. Clear spills immediately. (Efficiency of at least 86 %)		
Risk management measures related to human heal	th		
Respiratory protection	No special measures are required.		
Hand and/or Skin protection	PROC2	Wear suitable gloves tested to EN374. (Efficiency of at least 80 %)	

Page: 18 of 26

Revision: 4.1 Date: 10.06.2019





	PROC8a (Maintenance)		Wear chemically resistant gloves (tested to EN374) in combination with 'basic' employee training. (Efficiency of at least 90 %)
Eye Protection	No special measures are required		
Other operational conditions affecting worker expo	sure		
Wear suitable coveralls to prevent exposure to the skir	n. Clear transfer lines prid	or to de-cou	pling. Avoid dip sampling.
2.2 Control of environmental exposure			
Amounts used			
Fraction of EU tonnage used in region:		0.1	
Regional use tonnage (tons/year):		2.5E+05	
Fraction of Regional tonnage used locally: (tons/year)		1	
Annual site tonnage (tons/year):		2.5E+05	
Average daily use (kg/day):		8.2E+05	
Environment factors not influenced by risk manage	ement	•	
Flow rate of receiving surface water (m³/d):		Not define	ed (default = 18,000)
Local freshwater dilution factor:		10	1
Local marine water dilution factor:		100	
Operational conditions		.00	
Emission days (days/year):		300	
Release fraction to air from process (initial release prio	r to RMM):	5.00E-02	
Release fraction to wastewater from process (initial rele		1.0E-05	
Release fraction to soil from process (initial release pri		0	
Technical onsite conditions and measures to reduce	ce or limit discharges,	air emissio	ns and releases to soil
Treat air emission to provide a typical removal efficiency of (%):			
Treat air emission to provide a typical removal efficiency of (%): If there is no discharge to domestic sewage treatment plant, Treat onsite			
wastewater (prior to receiving water discharge) to provide the required removal efficiency of (%):		42.3	
If discharging to domestic sewage treatment plant, provide the required onsite wastewater removal efficiency of >= (%)		0	
Treat soil emission to provide a typical removal efficien	ncv of (%).	0	
		-	discharging to domestic sewage treatment plant, no onsite
Organisational measures to prevent/limit release fr			
Do not apply industrial sludge to natural soils. Sludge s		ntained or r	eclaimed.
Conditions and measures related to municipal sew	age treatment plant		
Size of municipal sewage system/treatment plant (m³/d)		2000	
Degradation effectiveness (%)		95.7	
Conditions and measures related to external treatn			
External treatment and disposal of waste should comp	ly with applicable local a	nd/or nation	al regulations.
Substance release quantities after risk managemen			
Maximum allowable site tonnage (MSafe) based on rel wastewater treatment removal (kg/d):	ease following total	4.30E+06	

3. Exposure estimation and reference to its	source
---	--------

3.1 Human exposure prediction

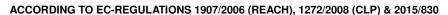
Exposure assessment (method/calculation model)

ECETOC TRA (benzene content)

	Inhalation		Der	Dermal		
Process category [PROC]	inhalation exposure (mg/m³)	Risk characterisation ratio (RCR)	dermal exposure (mg/kg bw/day)	Risk characterisation ratio (RCR)	Risk characterisation ratio (RCR)	
PROC1	0.00	0.00	0.03	0.15	0.15	
PROC2	0.50	0.50	0.03	0.12	0.62	
PROC2 (Storage)	0.35	0.35	0.14	0.59	0.94	
PROC3	0.70	0.70	0.03	0.15	0.85	
PROC8a (Maintenance)	0.35	0.35	0.14	0.59	0.94	
PROC8b (Bulk)	0.09	0.09	0.07	0.30	0.39	
PROC8b (Drum/batch transfers)	0.15	0.15	0.07	0.30	0.45	

Page: 19 of 26

Revision: 4.1 Date: 10.06.2019





	PROC8b (refuelling)	0.15	0.15	0.07	0.30	0.45
	PROC8b (refuelling aircraft)	0.15	0.15	0.07	0.30	0.45
	PROC16	0.25	0.25	0.03	0.15	0.40
	PROC16 (Additive)	0.25	0.25	0.03	0.15	0.40

3.2 Environmental exposure prediction	
Exposure assessment (method/calculation model)	The Hydrocarbon Block Method has been used to calculate environmental exposure with the Petrorisk model.

Naphtha (petroleum), full-range straight-run is a hydrocarbon UVCB. The hydrocarbon block method is used in PETRORISK to calculate the PEC of each group of components in the substance. These are used to estimate the environmental risk for the substance As the model assumes fractionation before entering the environment, the PEC is not of the substance as manufactured but is a some of the constituents expected to be present in the environmental compartment.

Environmental exposure	STP	freshwater	marine water	Soil	freshwater sediment	marine sediment
Predicted Environmental Exposure (PEC)	0.18 mg/L	0.018 mg/L	1.8E-03 mg/L	4.7E-03 mg/kg ww	0.22 mg/kg ww	7.2E-03 mg/kg ww
Risk characterisation ratio (RCR)	0.011	0.051	5.1E-03	3.6E-03	0.074	7.0E-03

Human exposure prediction:

Route of Exposure	Exposure (μg/kg ⁻¹ day ⁻¹)	Risk characterisation ratio (RCR)
Oral	4.6	0.046
Inhalation	1.3E+02	0.15

4.0 Evaluation guidance to downstream user			
For scaling see	Where other Risk Management Measures/Operational Conditions are adopted, then users should ensure that risks are managed to at least equivalent levels. Available hazard data do not support the need for a DNEL to be established for other health effects. Further details on scaling and control technologies are provided in SpERC factsheet (http://cefic.org/en/reachfor-industries-libraries.html). Exposure calculated for benzene and assumes that the substance contains 1 % benzene. Arithmetic scaling may be possible if the batch contains < 1 % benzene		
Exposure assessment	Worker	ECETOC TRA	
instrument/tool/method	Environment	The Hydrocarbon Block Method has been used to calculate environmental exposure with the Petrorisk model.	

Revision: 4.1 Date: 10.06.2019

ACCORDING TO EC-REGULATIONS 1907/2006 (REACH), 1272/2008 (CLP) & 2015/830



Exposure Scenario 4 – Use of Naphtha (petroleum), full-range straight-run (0 – 1 % benzene content) as a fuel - Professional

1.0 Contributing Scenarios	
Sector of uses SU	SU22 Professional uses: Public domain (administration, education, entertainment, services, craftsmen)
Process category [PROC]	PROC1 PROC2 PROC2 (Storage) PROC3 PROC8a (Maintenance) PROC8b (Bulk) PROC8b (Drum/batch transfers) PROC8b (refuelling) PROC16
Chemical product category [PC]	Not applicable
Article Categories [AC]	Not applicable
Environmental release categories [ERC]	ERC9a ERC9b
Specific Environmental Release Categories SPERC	ESVOC SpERC 9.12b.v1

2.0 Operational conditions and risk management measures						
2.1 Control of worker exposure						
Product characteristics						
Physical form of product	Liquid with high volatility.					
Concentration of substance in product	Covers concentrations up to 100%	% (≤ 1 % benzene content)				
Human factors not influenced by risk management	Human factors not influenced by risk management					
Potential exposure area	Not defined					
Frequency and duration of use						
Exposure duration per day	Covers daily exposures up to 8 ho	ours (unless stated differently).				
Frequency of use (days per year)	300					
Other operational conditions affecting worker expo	sure					
Area of use	PROC3	Outdoor				
Area or use	All other PROC's	Not defined (default = Indoor)				
Characteristics of the surroundings	Not defined					

General measures applicable to all activities

Assumes a good basic standard of occupational hygiene is implemented. Assumes activities are at ambient temperature (unless stated differently).

General measures (skin irritants)

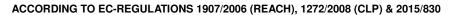
Avoid direct skin contact with product. Identify potential areas for indirect skin contact. Wear gloves (tested to EN374) if hand contact with substance likely. Clean up contamination/spills as soon as they occur. Wash off any skin contamination immediately. Provide basic employee training to prevent/minimise exposures and to report any skin problems that may develop.

General measures (carcinogens)

Consider technical advances and process upgrades (including automation) for the elimination of releases. minimise exposure using measures such as closed systems, dedicated facilities and suitable general/local exhaust ventilation. Drain down systems and clear transfer lines prior to breaking containment. Clean/flush equipment, where possible, prior to maintenance Where there is potential for exposure: restrict access to authorised persons; provide specific activity training to operators to minimise exposures; wear suitable gloves and coveralls to prevent skin contamination; wear respiratory protection when its use is identified for certain contributing scenario; clear up spills immediately and dispose of waste safely. Ensure safe systems of work or equivalent arrangements are in place to manage risks. Regularly inspect, test and maintain all control measures. Consider the need for risk based health surveillance.

Technical conditions of use	
PROC1, PROC2, PROC2 (Storage), PROC3, PROC16	Handle substance within a closed system.
PROC2 (Storage)	Provide a good standard of general ventilation. Natural ventilation is from doors, windows etc. Controlled ventilation means air is supplied or removed by a powered fan. (Efficiency of at least 30 %)
PROC8b (Bulk), PROC8b (Drum/batch transfers), PROC8b (refuelling)	Ensure material transfers are under containment or extract ventilation. (Efficiency of at least 90 %)
Organisational measures	
PROC8a (Maintenance)	Drain down and flush system prior to equipment break-in or maintenance. Retain drain downs in sealed storage pending disposal or for subsequent recycle. Clear spills immediately. (Efficiency of at least 83 %)
Risk management measures related to human hea	alth
Respiratory protection	No special measures are required.

Revision: 4.1 Date: 10.06.2019





	PROC2		Wear suitable gloves tested to EN374. (Efficiency of at least 80 %)		
Hand and/or Skin protection	PROC8a (Maintenand	ce)	Wear chemically resistant gloves (tested to EN374) in combination with 'basic' employee training. (Efficiency of at least 98 %)		
Eye Protection	No special measures	are required			
Other operational conditions affecting worker exp	osure				
Wear suitable coveralls to prevent exposure to the sk	in. Clear transfer lines pr	ior to de-cou	pling. Avoid dip sampling.		
2.2 Control of environmental exposure					
Amounts used					
Fraction of EU tonnage used in region:		0.1			
Regional use tonnage (tons/year):		6.9E+04			
Fraction of Regional tonnage used locally: (tons/year)	5.0E-04			
Annual site tonnage (tons/year):		350			
Average daily use (kg/day):		950			
Environment factors not influenced by risk manage	gement				
Flow rate of receiving surface water (m³/d):		Not define	ed (default = 18,000)		
Local freshwater dilution factor:		10	(30.000)		
Local marine water dilution factor:		100			
Operational conditions		1.00			
Emission days (days/year):		365			
Release fraction to air from process (initial release pr	ior to RMM):	1.0E-02			
Release fraction to wastewater from process (initial release prior to RMM):					
Release fraction to soil from process (initial release p		1.0E-05			
Technical onsite conditions and measures to red	uce or limit discharges,	air emissio	ns and releases to soil		
Treat air emission to provide a typical removal efficient	ncy of (%):	Not applic	able		
If there is no discharge to domestic sewage treatment plant, Treat onsite wastewater (prior to receiving water discharge) to provide the required removal efficiency of (%):			0		
If discharging to domestic sewage treatment plant, pronsite wastewater removal efficiency of >= (%)	·	0			
Treat soil emission to provide a typical removal efficient	ency of (%):	0			
wastewater treatment required.	· 	ates used. If	discharging to domestic sewage treatment plant, no onsite		
Organisational measures to prevent/limit release					
Do not apply industrial sludge to natural soils. Sludge		ontained or r	eclaimed.		
Conditions and measures related to municipal se		•			
Size of municipal sewage system/treatment plant (m³/d)			2000		
Degradation effectiveness (%)		95.7			
Conditions and measures related to external treat					
External treatment and disposal of waste should com		and/or nation	al regulations.		
Substance release quantities after risk manageme					
Maximum allowable site tonnage (MSafe) based on release following total wastewater treatment removal (kg/d):					

3.1 Human exposure prediction


Exposure assessment (method/calculation model)

ECETOC TRA (benzene content)

	Inha	lation	Der	Combined	
Process category [PROC]	inhalation exposure (mg/m³)	Risk characterisation ratio (RCR)	dermal exposure (mg/kg bw/day)	Risk characterisation ratio (RCR)	Risk characterisation ratio (RCR)
PROC1	0.00	0.00	0.03	0.15	0.15
PROC2	0.50	0.50	0.03	0.12	0.62
PROC2 (Storage)	0.35	0.35	0.14	0.59	0.94
PROC3	0.70	0.70	0.03	0.15	0.85
PROC8a (Maintenance)	0.85	0.85	0.03	0.12	0.97
PROC8b (Bulk)	0.25	0.25	0.07	0.30	0.55
PROC8b	0.25	0.25	0.07	0.30	0.55

Page: 22 of 26

Revision: 4.1 Date: 10.06.2019





(Drum/batch transfers)					
PROC8b (refuelling)	0.25	0.25	0.07	0.30	0.55
PROC16	0.50	0.50	0.03	0.15	0.65

						-					
3.2 Envir	onmental expo	sure predict	tion								
Exposure as	sessment (method/calc	ulation model)		The Hydrocar	bon Block	Method	has	been	used	to	calculate
				environmental	exposure w	ith the Pe	etroris	k mode	. l.		
Exposure as	sessment (method/caic	ulation model)		,						ιο	calculate

Naphtha (petroleum), full-range straight-run is a hydrocarbon UVCB. The hydrocarbon block method is used in PETRORISK to calculate the PEC of each group of components in the substance. These are used to estimate the environmental risk for the substance As the model assumes fractionation before entering the environment, the PEC is not of the substance as manufactured but is a some of the constituents expected to be present in the environmental compartment.

Environmental exposure	STP	freshwater	marine water	Soil	freshwater sediment	marine sediment
Predicted Environmental Exposure (PEC)	2.1E-05 mg/L	3.1E-03 mg/L	1.1E-05 mg/L	3.5E-03 mg/kg ww	0.15 mg/kg ww	4.4E-03 mg/kg ww
Risk characterisation ratio (RCR)	1.3E-06	0.011	3.1E-05	2.3E-05	4.3E-03	1.2E-03

Human exposure prediction:

Route of Exposure	Exposure (µg/kg ⁻¹ day ⁻¹)	Risk characterisation ratio (RCR)
Oral	3.8	0.038
Inhalation	0.54	5.8E-04

4.0 Evaluation guidance to do	wnstream user	
For scaling see	risks are managed to at leas Available hazard data do no Further details on scaling ar for-industries-libraries.html).	It support the need for a DNEL to be established for other health effects. Indicated the control technologies are provided in SpERC factsheet (http://cefic.org/en/reach- Indicated the control technologies are provided in SpERC factsheet (http://cefic.org/en/reach- Indicated the control technologies are provided in SpERC factsheet (http://cefic.org/en/reach- Indicated the control technologies are provided in SpERC factsheet (http://cefic.org/en/reach- Indicated the control technologies are provided in SpERC factsheet (http://cefic.org/en/reach- Indicated the control technologies are provided in SpERC factsheet (http://cefic.org/en/reach- Indicated the control technologies are provided in SpERC factsheet (http://cefic.org/en/reach- Indicated the control technologies are provided in SpERC factsheet (http://cefic.org/en/reach- Indicated the control technologies are provided in SpERC factsheet (http://cefic.org/en/reach- Indicated the control technologies are provided in SpERC factsheet (http://cefic.org/en/reach- Indicated the control technologies are provided in SpERC factsheet (http://cefic.org/en/reach- Indicated the control technologies are provided in SpERC factsheet (http://cefic.org/en/reach- Indicated the control technologies are provided in SpERC factsheet (http://cefic.org/en/reach- Indicated the control technologies are provided in SpERC factsheet (http://cefic.org/en/reach- Indicated the control technologies are provided in SpERC factsheet (http://cefic.org/en/reach- Indicated the control technologies are provided in SpERC factsheet (http://cefic.org/en/reach- Indicated the control technologies are provided in SpERC factsheet (http://cefic.org/en/reach- Indicated the control technologies are provided in SpERC factsheet (http://cefic.org/en/reach- Indicated the control technologies are provided in SpERC factsheet (http://cefic.org/en/reach- Indicated the control technologies are provided in SpERC factsheet (http://cefic.org/en/reach- Indicated the control technologies are provided in
Exposure assessment	Worker	ECETOC TRA
instrument/tool/method	Environment	The Hydrocarbon Block Method has been used to calculate environmental exposure with the Petrorisk model.

Revision: 4.1 Date: 10.06.2019

ACCORDING TO EC-REGULATIONS 1907/2006 (REACH), 1272/2008 (CLP) & 2015/830




Exposure Scenario 5 – Use of Naphtha (petroleum), full-range straight-run (0 – 1 % benzene content) as a fuel - Consumer

1.0 Contributing Scenarios	
Sector of uses SU	SU21 Consumer uses: Private households (= general public = consumers)
Process category [PROC]	Not applicable
Chemical product category [PC]	PC13 PC13 (Automotive refueling) PC13 (Scooter refueling) PC13 (Garden equipment refueling) PC13 (Garden equipment use)
Article Categories [AC]	Not applicable
Environmental release categories [ERC]	ERC9a ERC9b
Specific Environmental Release Categories SPERC	ESVOC SpERC 9.12c.v1

2.0 Operational conditions and risk management	nent measures				
2.1 Control of worker exposure					
Product characteristics					
Physical form of product		Liquid with high volatility.			
Concentration of substance in product	Covers concentrations up to 100% (≤ 1 % benzene content)				
Human factors not influenced by risk manage	ement				
	PC13	Automotive refueling; Scooter refueling	210 cm ²		
Potential exposure area (Skin Contact)	1013	Garden equipment use; Garden equipment refueling	420 cm ²		
Frequency and duration of use					
Expecure duration (hours/Event)	PC13	Automotive refueling; Scooter refueling	0.05		
Exposure duration (hours/Event)	FUIS	Garden equipment use	0.03		
		Garden equipment refueling	2.00		
Frequency of use (days per year)	PC13	Automotive refueling; Scooter refueling	52 (Covers frequency up to: weekly use)		
		Garden equipment use; Garden equipment refueling	26 (Covers frequency up to: once in two weeks.)		
		Automotive refueling	37500		
Amounts used (g/Event)	PC13	Scooter refueling	3750		
Amounts used (g/Event)	FC13	Garden equipment use; Garden equipment refueling	750		
Other operational conditions affecting worke					
Area of use	Not defined				
Characteristics of the surroundings	PC13	Automotive refueling; Scooter refueling; Garden equipment use	Outdoor		
		Garden equipment refueling	34 m³		
Risk Management Measures	<u> </u>	adiabili oquipilibili ibidolilig			
Respiratory protection	No specific r	measures identified.			
Hand and/or Skin protection		measures identified.			
Eye Protection		measures identified.			
2.2 Control of environmental exposure	140 Specific I	neasures identified.			
Amounts used					
Fraction of EU tonnage used in region:		0.1			
Regional use tonnage (tons/year):		8.7E+04			
Fraction of Regional tonnage used locally: (tons/year)		5.0E-04			
Annual site tonnage (tons/year):		4.4E+01			
Average daily use (kg/day):		1.2E+02	1.2E+02		
Environment factors not influenced by risk m	anagement				
Flow rate of receiving surface water (m³/d):		Not defined (default = 18,000	Not defined (default = 18,000)		
Local freshwater dilution factor:		10			
Local marine water dilution factor:		100	100		
Operational conditions					

Revision: 4.1 Date: 10.06.2019





Emission days (days/year):	365		
Release fraction to air from process (initial release prior to RMM):	1.0E-02		
Release fraction to wastewater from process (initial release prior to RMM):	1.0E-05		
Release fraction to soil from process (initial release prior to RMM):	1.0E-05		
Conditions and measures related to municipal sewage treatment plant			
Size of municipal sewage system/treatment plant (m³/d)	2000		
Degradation effectiveness (%)	95.7		
Conditions and measures related to external treatment of waste for disposal			
External treatment and disposal of waste should comply with applicable local and/or national regulations.			
Substance release quantities after risk management measures			
Maximum allowable site tonnage (MSafe) based on release following total wastewater treatment removal (kg/d):	31000		

3. Exposure estimation and reference to its source

3.1 Human exposure prediction

Exposure assessment (method/calculation model)

ECETOC TRA (benzene content)

Yearly Use (Chronic)

	Inhalation		Dermal		Combined
Chemical product category [PC]	inhalation exposure (mg/m³)	Risk characterisation ratio (RCR)	dermal exposure (mg/kg bw/day)	Risk characterisation ratio (RCR)	Risk characterisation ratio (RCR)
PC13 (Automotive refueling)	0.002	0.69	0.00	0.01	0.70
PC13 (Scooter refueling)	0.001	0.46	0.00	0.01	0.47
PC13 (Garden equipment use)	0.003	0.87	0.00	0.00	0.87
PC13 (Garden equipment refueling)	0.001	0.18	0.00	0.02	0.20

3.2 Environmental exposure prediction

Exposure assessment (method/calculation model)

The Hydrocarbon Block Method has been used to calculate environmental exposure with the Petrorisk model.

Naphtha (petroleum), full-range straight-run is a hydrocarbon UVCB. The hydrocarbon block method is used in PETRORISK to calculate the PEC of each group of components in the substance. These are used to estimate the environmental risk for the substance As the model assumes fractionation before entering the environment, the PEC is not of the substance as manufactured but is a some of the constituents expected to be present in the environmental compartment.

Environmental exposure	STP	freshwater	marine water	Soil	freshwater sediment	marine sediment
Predicted Environmental Exposure (PEC)	2.6E-05 mg/L	3.1E-03 mg/L	1.1E-05 mg/L	3.5E-03 mg/kg ww	0.15 mg/kg ww	4.5E-03 mg/kg ww
Risk characterisation ratio (RCR)	1.6E-06	0.011	3.1E-05	2.4E-05	4.3E-03	1.2E-05

Human exposure prediction:

Route of Exposure	Exposure (µg/kg ⁻¹ day ⁻¹)	Risk characterisation ratio (RCR)
Oral	3.8	0.038
Inhalation	0.54	5.8E-04

4.0 Evaluation guidance to downstream user				
	Where other Risk Management Measures/Operational Conditions are adopted, then users should ensure that			
For scaling see	risks are managed to at least equivalent levels.			
	Available hazard data do not support the need for a DNEL to be established for other health effects.			
	Further details on scaling and control technologies are provided in SpERC factsheet (http://cefic.org/en/reach-			
	for-industries-libraries.html).			
	Exposure calculated for benzene and assumes that the substance contains 1 % benzene. Arithmetic scaling			

Revision: 4.1 Date: 10.06.2019

ACCORDING TO EC-REGULATIONS 1907/2006 (REACH), 1272/2008 (CLP) & 2015/830



	may be possible if the batch contains < 1 % benzene		
Exposure assessment instrument/tool/method	Consumer	ECETOC TRA	
	Environment	The Hydrocarbon Block Method has been used to calculate environmental exposure with the Petrorisk model.	