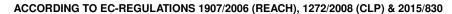
Revision: 4.1 Date: 10.06.2019





### SECTION 1: IDENTIFICATION OF THE SUBSTANCE/MIXTURE AND OF THE COMPANY/UNDERTAKING

1.1 Product identifier

Product Name Gasoline

Product Description V4002-A-92-Gasoline

 Trade Name
 A-92

 Product code
 A-92

 CAS No.
 86290-81-5

 EC No.
 289-220-8

REACH Registration No. -

1.2 Relevant identified uses of the substance or mixture and uses advised against

Identified Use(s)

No.	Exposure Scenario	Page:
1	Distribution of Gasoline (0 – 1 % benzene content)	12
2	Formulation and (re)packing of gasoline $(0 - 1 \%$ benzene content)	15
3	Use of Gasoline (0 – 1 % benzene content) as a fuel - Industrial	18
4	Use of Gasoline (0 – 1 % benzene content) as a fuel - Professional	21
5	Use of Gasoline (0 – 1 % benzene content) as a fuel - Consumer	24

Uses Advised Against Anything other than the above.

1.3 Details of the supplier of the safety data sheet

Company Identification Vitol SA

Place des Bergues 3 P.O. Box 2056 1211 Geneva 1 Switzerland

Telephone +31 10 498 7200
Fax +31 10 452 9545
E-Mail (competent person) xrea ch@vitol.com

1.4 Emergency telephone number

Emergency Phone No. +44 (0) 1235 239 670, 24/7
Languages spoken All official European languages.

#### **SECTION 2: HAZARDS IDENTIFICATION**

2.1 Classification of the substance or mixture

**2.1.1 Regulation (EC) No. 1272/2008 (CLP)** Flam. Liq. 1; H224

Asp. Tox. 1; H304 Skin Irrit. 2; H315 Muta. 1B; H340 Carc. 1B; H350 Repr. 2; H361fd

STOT SE 3; H336 (Central nervous system, Inhalation)

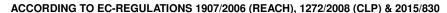
Aquatic Chronic 2; H411

2.2 Label elements According to Regulation (EC) No. 1272/2008 (CLP)

Product Description V4002-A-92-Gasoline

Page: 1 of 26

Revision: 4.1 Date: 10.06.2019





A-92 V4002A

Hazard Pictogram(s)









Signal Word(s) Danger

Hazard Statement(s) H224: Extremely flammable liquid and vapour. H304: May be fatal if swallowed and enters airways.

> H315: Causes skin irritation. H340: May cause genetic defects. H350: May cause cancer.

H361fd: Suspected of damaging fertility. Suspected of damaging the unborn

H336: May cause drowsiness or dizziness. (Central nervous system, Inhalation)

H411: Toxic to aquatic life with long lasting effects.

Precautionary Statement(s) P201: Obtain special instructions before use.

P210: Keep away from heat, hot surfaces, sparks, open flames and other

ignition sources. No smoking.

P273: Avoid release to the environment.

P280: Wear protective gloves/protective clothing/eye protection/face protection. P301+P310: IF SWALLOWED: Immediately call a POISON CENTER/doctor.

P331: Do NOT induce vomiting.

P403+P233: Store in a well-ventilated place. Keep container tightly closed.

2.3 Other hazards

May form explosive mixture with air. The vapour is heavier than air; beware of pits and confined spaces. May cause irritation to eyes and air passages.

Product may release Hydrogen Sulphide: A specific assessment of inhalation risks from the presence of hydrogen sulphide in tank headspaces, confined spaces, product residue, tank waste and waste water, and unintentional releases should be made to help determine controls appropriate to local circumstances.

### SECTION 3: COMPOSITION/INFORMATION ON INGREDIENTS

#### **Substances**

SUBSTANCE	CAS No.	EC No.	%W/W
Gasoline	86290-81-5	289-220-8	100

### SECTION 4: FIRST AID MEASURES



#### 4.1 Description of first aid measures

Self-protection of the first aider

H2S Warning:

Eliminate sources of ignition. If it is suspected that fumes are still present, the responder should wear an appropriate mask or self-contained breathing apparatus. Drench contaminated clothing with water before removing to avoid risk of sparks from static electricity. It may be dangerous to the person providing aid to give mouth-to-mouth resuscitation. Avoid all contact. Do not ingest. If swallowed then seek immediate medical assistance.

Hydrogen sulphide (H2S) can accumulate in the headspace of storage tanks and reach potentially hazardous concentrations.

If there is any suspicion of inhalation: A self contained breathing apparatus should be worn. Remove to fresh air immediately.

IF INHALED: If breathing is difficult, remove victim to fresh air and keep at rest in a position comfortable for breathing. Maintain an open airway. Loosen tight

Inhalation

Page: 2 of 26

Revision: 4.1 Date: 10.06.2019

ACCORDING TO EC-REGULATIONS 1907/2006 (REACH), 1272/2008 (CLP) & 2015/830



A-92 V4002A

Skin Contact

Eye Contact

Ingestion

4.2 Most important symptoms and effects, both acute and delayed

4.3 Indication of any immediate medical attention and special treatment needed

Notes to a physician:

clothing such as a collar, tie, belt or waistband. Get medical advice/attention if you feel unwell.

IF ON SKIN (or hair): Remove contaminated clothing immediately and wash affected skin with plenty of water or soap and water. If irritation (redness, rash, blistering) develops, get medical attention.

IF IN EYES: Rinse cautiously with water for several minutes. Remove contact lenses, if present and easy to do. Continue rinsing. If eye irritation persists, get medical advice/attention.

IF SWALLOWED: Do not induce vomiting because of risk of aspiration into the lungs. If vomiting occurs spontaneously, keep head below hips to prevent aspiration into the lungs. If unconscious, place in recovery position and get medical attention immediately. Do not give anything by mouth to an unconscious person. Get medical attention immediately. Do not wait for symptoms to appear. Inhalation: May cause drowsiness or dizziness. Headache, nausea and vomiting.

Skin Contact: Causes skin irritation.

Eye Contact: Causes serious eye irritation.

Ingestion: Aspiration into the lungs may cause chemical pneumonitis, which can be fatal. Ingestion may cause irritation of the gastrointestinal tract. Nausea, Vomiting and Diarrhoea.

Treat symptomatically.

IF INHALED: If unconscious, place in recovery position and get medical attention immediately. Administer oxygen if available and artificial respiration if necessary.

IF SWALLOWED: Do not induce vomiting because of risk of aspiration into the lungs. If aspiration is suspected obtain immediate medical attention. If vomiting occurs spontaneously, keep head below hips to prevent aspiration into the lungs.

### **SECTION 5: FIREFIGHTING MEASURES**

5.1 Extinguishing media

5.3

Suitable Extinguishing media

Unsuitable extinguishing media

Advice for fire-fighters

5.2 Special hazards arising from the substance or mixture Extinguish with sand or dry chemical. Foam, Carbon dioxide, Water fog or dry powder

Do not use water jet. Direct water jet may spread the fire.

Extremely flammable liquid and vapour. Will float and can be reignited on surface water. Decomposes in a fire giving off toxic fumes: A mixture of solid and liquid particulates and gases including unidentified organic and inorganic compounds. May form explosive mixture with air. Prevent liquid entering sewers, basements and any watercourses. Vapours are heavier than air and may travel considerable distances to a source of ignition and flashback. If sulphur compounds are present in appreciable amounts, combustion products may include also H2S and SOx (sulfur oxides) or sulfuric acid

Fight fire with normal precautions from a reasonable distance. Fire fighters should wear complete protective clothing including self-contained breathing apparatus. Keep containers cool by spraying with water if exposed to fire. Avoid release to the environment. Dike fire control water for later disposal.

#### **SECTION 6: ACCIDENTAL RELEASE MEASURES**

6.1 Personal precautions, protective equipment and emergency procedures Caution - spillages may be slippery. Ensure operatives are trained to minimise exposures. Ensure suitable personal protection during removal of spillages. Eliminate sources of ignition. Shut off leaks if without risk. Keep away from heat, hot surfaces, sparks, open flames and other ignition sources. No smoking. Avoid all contact with substance. Ensure adequate ventilation. Do not breathe vapour. Do not ingest. If swallowed then seek immediate medical assistance. All official European languages. Do not use sparking tools. Use non-sparking ventilation systems, approved explosion-proof equipment, and intrinsically safe electrical systems.

H2S Warning:

Product may release Hydrogen Sulphide. Exposure controls - These controls may include: Segregation of areas, Access only to authorised persons, Permit to

Revision: 4.1 Date: 10.06.2019





work systems, Confined space working procedures, Area H2S alarms, Personal H2S alarms, Personal escape sets, H2S awareness training. Please see section 8 for appropriate personal protection equipment

Wear flame-resistant antistatic protective clothing.

Evacuate the area and keep personnel upwind. Drench contaminated clothing with water before removing to avoid risk of sparks from static electricity. Avoid all contact. Wear chemical protection suit and breathing apparatus. See Also Section: 8.

Avoid release to the environment. Do not allow to enter drains, sewers or watercourses. Spillages or uncontrolled discharges into watercourses must be alerted to the Environment Agency or other appropriate regulatory body. If necessary: Dike area to contain the spill and prevent releases to sewers, drains, or other waterways.

Provided it is safe to do so, isolate the source of the leak. Use non-sparking equipment when picking up flammable spill. The vapour is heavier than air; beware of pits and confined spaces. Ensure that the equipment is adequately grounded. Allow small spillages to evaporate provided there is adequate ventilation. Wear flame-resistant antistatic protective clothing. Wear chemical protection suit and breathing apparatus.

In case of soil contamination, remove contaminated soil and treat in accordance with local regulations. Adsorb spillages onto sand, earth or any suitable adsorbent material. Transfer to a lidded container for disposal or recovery. Dispose of this material and its container as hazardous waste.

**Small spillages:** Allow small spillages to evaporate provided there is adequate ventilation. Wear flame-resistant antistatic protective clothing.

Large spillages: Cover spillage with foam to reduce evaporation. Do not use water jet.

Collect as much as possible in clean container for reuse or disposal.

**Small spillages:** Contain product with floating barriers or other equipment. Collect spilled product by absorbing with specific floating absorbents.

Large spillages: Open waters should be contained with floating barriers or other mechanical means and recovered, only if this is strictly necessary and if fire/explosion risks can be adequately prevented. Otherwise control the spreading of the spillage, and let the substance evaporate naturally.

See Section: 8,13

# 6.2 Environmental precautions

Small spillages:

Large spillages:

6.3 Methods and material for containment and cleaning up

Spillages onto land:

Spillages on water or at sea:

6.4 Reference to other sections

#### **SECTION 7: HANDLING AND STORAGE**

7.1 Precautions for safe handling

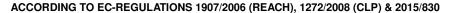
H2S Warning:

7.2 Conditions for safe storage, including any incompatibilities

Obtain special instructions before use. Keep away from sources of ignition - No smoking. Use only outdoors or in a well-ventilated area. Prevent vapour build up by providing adequate ventilation during and after use. May form explosive mixtures with air. Take action to prevent static discharges. Use non-sparking tools. All parts of the plant and equipment should be electrically bonded together and connected to earth. Electrical continuity should be checked at regular intervals. Antistatic clothing and footwear should be used. The vapour is heavier than air; beware of pits and confined spaces. Avoid all contact with substance. Do not ingest. If swallowed then seek immediate medical assistance. Do not breathe vapour. See Section: 8. Keep good industrial hygiene. Wash hands thoroughly after handling. Contaminated clothing should be thoroughly cleaned. Product may release Hydrogen Sulphide: A specific assessment of inhalation risks from the presence of hydrogen sulphide in tank headspaces, confined spaces, product residue, tank waste and waste water, and unintentional releases should be made to help determine controls appropriate to local circumstances. These controls may include: Segregation of areas, Access only to authorised persons, Permit to work systems, Confined space working procedures, Area H2S alarms, Personal H2S alarms, Personal escape sets, H2S awareness training.

Light hydrocarbon vapours can build up in the headspace of containers. These can cause flammability / explosion hazards. Bund storage facilities to prevent soil and water pollution in the event of spillage. Keep only in original packaging. Keep containers properly sealed when not in use. Protect from sunlight. Containers of this material may be hazardous when empty since they retain

Revision: 4.1 Date: 10.06.2019





product residue. Empty container may contain product residue which may result in flammable or explosive vapours inside the container.

Stable at ambient temperatures.

Suitable containers: Stainless steel, Mild steel

Do not store in: Synthetic materials Keep away from oxidising agents.

See Section: 1.2 and/or Exposure Scenario.

# Storage measures Incompatible materials

Storage temperature

7.3 Specific end use(s)

#### **SECTION 8: EXPOSURE CONTROLS/PERSONAL PROTECTION**

8.1 Control parameters

8.1.1 Occupational Exposure Limits

No Occupational Exposure Limit assigned. Users are advised to consider national Occupational Exposure Limits or other equivalent values.

8.1.2 Biological limit value

8.1.3

3 PNECs and DNELs

PNEC: Not established. Gasoline is a hydrocarbon UVCB. The hydrocarbon block method is used in PETRORISK to calculate the environmental toxicity (HC5) of each group of components in the substance. These are used to estimate the environmental risk for the substance. Therefore individual

environmental compartments PNECs are not available for this product.

Gasoline Derived No Effect Level	Oral	Inhalation	Dermal
Worker - Long Term - Systemic effects	-	1300 mg/m <sup>3</sup>	-
Worker - Long Term - Local effects	-	840 mg/m <sup>3</sup>	-
Worker - Acute - Local effects	-	1100 mg/m <sup>3</sup>	-
Consumer - Long Term - Systemic effects	-	1200 mg/m <sup>3</sup>	-
Consumer - Long Term - Local effects	-	180 mg/m³	-
Consumer - Acute - Local effects	-	640 mg/m <sup>3</sup>	-

Not established.

#### 8.2 Exposure controls

#### 8.2.1 Appropriate engineering controls

Provide adequate ventilation, including appropriate local extraction if dusts, fumes or vapours are likely to be evolved. Store in a cool/low-temperature, well-ventilated (dry) place away from heat and ignition sources. Guarantee that the eye flushing systems and safety showers are located close to the working place.

8.2.2 Individual protection measures, such as personal protective equipment (PPE)

Protective clothing should be selected specifically for the working place, depending on concentration and quantity of the hazardous substances handled. The resistance of the protective clothing to chemicals should be ascertained with the respective supplier.

Fuels are typically used, transferred and transported in closed systems. If exposure is likely (i.e. during sampling) the following advice may be appropriate. Keep good industrial hygiene. Always wash hands before smoking, eating and drinking. Do not eat, drink or smoke at the work place.

Refer to annexes for exposure scenarios detailing use specific exposure controls

Eye/ face protection



Use eye protection according to EN 166, designed to protect against liquid splashes.

Skin protection



**Hand protection:** Wear impervious gloves (EN374). Gloves should be changed regularly to avoid permeation problems. Breakthrough time of the glove material: refer to the information provided by the gloves' producer.

Recommended: Nitrile rubber.

Body protection: Wear anti-static clothing and shoes.

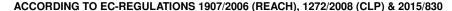
small scale: Wear suitable coveralls to prevent exposure to the skin.

large scale: Chemical protection suit.

When the product is heated /In case of inadequate ventilation wear respiratory

Respiratory protection

Revision: 4.1 Date: 10.06.2019







protection. The use of a high efficiency filter (EN143) is recommended. Filter

type A1

Closed system(s): Not normally required.

Thermal hazards Not applicable.

8.2.3 **Environmental Exposure Controls** Avoid release to the environment.

#### **SECTION 9: PHYSICAL AND CHEMICAL PROPERTIES**

### Information on basic physical and chemical

properties

Colourless liquid **Appearance** Odour Hydrocarbon Odour threshold Not established. Not established. < - 60 °C Melting point/freezing point

Initial boiling point and boiling range < 35 °C Flash point < 0 °C Evaporation rate Not established. Flammability (solid, gas) Not applicable - Liquid

Upper/lower flammability or explosive limits Flammable Limits (Lower) (%v/v) 1

Flammable Limits (Upper) (%v/v) 10

Vapour pressure 4 - 240 kPa @ 37.8°C

Vapour density > 2

Relative density 0.62 - 0.88 g/cm3 @ 15 °C Solubility(ies) Immiscible with water.

Partition coefficient: n-octanol/water Not applicable. Substance is complex UVCB.

> 220 °C Auto-ignition temperature **Decomposition Temperature** Not established. Viscosity 1 mm<sup>2</sup>/s @ 20 °C

Explosive properties Not explosive. (Vapour may create explosive atmosphere.)

Oxidising properties Not oxidising.

9.2 Other information None known.

### **SECTION 10: STABILITY AND REACTIVITY**

10.1 Stable under normal conditions. Reacts with - Strong oxidising agents Reactivity

10.2 Chemical stability Stable under normal conditions. Hazardous polymerisation will not occur.

Product may release Hydrogen Sulphide.

Possibility of hazardous reactions 10.3 Extremely flammable liquid and vapour. May form explosive mixture with air.

Vapours are heavier than air and may travel considerable distances to a source

of ignition and flashback. Product may release Hydrogen Sulphide.

Conditions to avoid 10.4 Elevated temperature. Keep away from heat, hot surfaces, sparks, open flames

and other ignition sources. No smoking. Keep away from direct sunlight.

10.5 Incompatible materials Keep away from oxidising agents. Strong Acids and Alkalis.

10.6 Hazardous decomposition product(s) A mixture of solid and liquid particulates and gases including unidentified

organic and inorganic compounds. Decomposes in a fire giving off toxic fumes:

COx, H2S, SOx,

#### SECTION 11: TOXICOLOGICAL INFORMATION

11.1 Information on toxicological effects All test data taken from existing ECHA registrations for the substances

mentioned.

Based upon the available data, the classification criteria are not met. Acute toxicity - Ingestion

LD50 > 5000 mg/kg bw/day (rat) (OECD 401)

Acute toxicity - Inhalation Based upon the available data, the classification criteria are not met.

LC50 Vapour > 5600 mg/m<sup>3</sup> Air (rat) (OECD 403)

**Acute toxicity - Skin Contact** Based upon the available data, the classification criteria are not met.

Page: 6 of 26

Revision: 4.1 Date: 10.06.2019





LD50 > 2000 mg/kg bw/day (rabbit) (OECD 402)

Skin corrosion/irritation Skin Irrit. 2; Causes skin irritation. Irritating to skin. (rabbit) (OECD 404)

Serious eye damage/irritation Based upon the available data, the classification criteria are not met.

Not irritating to eyes (rabbit) (OECD 405)

Respiratory or skin sensitization Based upon the available data, the classification criteria are not met.

Sensitisation (guinea pig) - Negative (OECD 406)

Germ cell mutagenicity Muta. 1B; May cause genetic defects. Harmonised Classification.

> ECHA Registration Endpoint summary: According to EU CLP Classification (EC no. 1272/2008), there is a regulatory requirement to classify gasoline and naphtha streams as hazardous for this endpoint when they contain >0.1%

benzene

Carcinogenicity Carc. 1B; May cause cancer. Harmonised Classification.

> ECHA Registration Endpoint summary: According to EU CLP Classification (EC no. 1272/2008), there is a regulatory requirement to classify gasoline and naphtha streams as hazardous for this endpoint when they contain >0.1%

benzene

Reproductive toxicity Repr. 2; Suspected of damaging fertility or the unborn child.

> ECHA Registration Endpoint summary According to EU CLP Classification (EC no. 1272/2008), there is a regulatory requirement to classify gasoline and naphtha streams as hazardous for this endpoint when they contain >0.1%

Toluene and/or n-hexane

STOT SE 3; May cause drowsiness or dizziness.

Weight of evidence approach

Based upon the available data, the classification criteria are not met.

Oral: No adverse effect observed (rat) (Halder CA, et al. (1985))

No adverse effect observed (rat) (OECD 453) Inhalation:

Chronic - Systemic effects NOAEC 1402 mg/m3 No adverse effect observed. (mouse) (OECD TG 410)

Dermal: Chronic - Systemic effects NOAEL 375 mg/kg bw/day

Aspiration hazard Asp. Tox. 1; May be fatal if swallowed and enters airways. Harmonised

Classification.

Viscosity: 1 mm2/s @ 20 °C

11.2 Other information None.

### **SECTION 12: ECOLOGICAL INFORMATION**

STOT - single exposure

STOT - repeated exposure

**Toxicity** Aguatic Chronic 2; Toxic to aquatic life with long lasting effects.

Short Term (acute): LL50 (Fish) (96hr) 10 mg/l (OCED 203)

According to the EU CLP Regulation (EC No. 1272/2008) criteria, substances in Long Term (Chronic): the low boiling point naphtha category are classified as Chronic Category 2 (H411) for the environment based on acute invertebrate and alga toxicity.

12.2 Persistence and degradability Readily biodegradable. (OECD 301F)

Substance is complex UVCB. The BCF (fish) of this substance components is 12.3 Bioaccumulative potential well below the criteria for bioaccumulation. Therefore, this substance is not

considered as bioaccumulative substance. (ECHA registration dossier: PBT

assessment 2)

12.4 Mobility in soil The product is predicted to have low mobility in soil. Immiscible with water. Results of PBT and vPvB assessment 12.5

Substance is complex UVCB. This substance does not contain PBT constituents

included in the SVHC candidate list at concentrations above 0.1%.

12.6 Other adverse effects None known.

### **SECTION 13: DISPOSAL CONSIDERATIONS**

#### 13.1 Waste treatment methods

12.1

Dispose of this material and its container as hazardous waste. Do not empty into drains, dispose of this material and its container at hazardous or special waste collection point. Disposal should be in accordance with local, state or national legislation. Containers of this material may be hazardous when empty since they retain product residue. Containers must not be punctured or destroyed by burning, even when empty. Allocation of a waste code number, according to the European Waste Catalogue, should be carried out in agreement with the regional waste disposal company. Waste code: 13 07 01

Page: 7 of 26

Revision: 4.1 Date: 10.06.2019





**SECTION 14: TRANSPORT INFORMATION** 

ADR/RID IMDG/ADN 14.1 **UN number** UN 1268 LIN 1268 14.2 **Proper Shipping Name** PETROLEUM DISTILLATES N.O.S. PETROLEUM DISTILLATES N.O.S. 14.3 Transport hazard class(es) 3+(N2,CMR,F) 14.4 Packing group MILEUGEVAARLIJK / ENVIRONMENTALLY HAZARDOUS / UMWELTGEFÄHRDEND / 14.5 **Environmental hazards** DANGEREUX POUR L'ENVIRONNEMENT 14.6 Special precautions for user Vapour may create explosive atmosphere. The vapour is heavier than air; beware of pits and confined spaces. 14.7 This product is being carried under the scope of MARPOL Annex 1. Special Precautions: Refer Transport in bulk according to Annex II of MARPOL 73/78 and the IBC Code to Chapter 7 'Handling and Storage' for special precautions which a user needs to be aware of, or needs to comply with, in connection with transport. Additional Information 14.8 EmS: F-E, S-E ADR HIN: 33

Tunnel Restriction Code: 1 (D/E)

Limited Quantity: 500 ml

#### **SECTION 15: REGULATORY INFORMATION**

15.1 Safety, health and environmental

regulations/legislation specific for the substance or

mixture

15.1.1 EU regulations

Seveso Upper Tier: 25000 tonnes

Lower Tier: 2500 tonnes

Annex XVII (Restrictions) In accordance with REACH Annex XVII entry 30 (c) this substance is exempt

from Entry 28 and 29 of REACH Annex XVII as it is to be sold as a fuel in a

Limited Quantity: 500ml

closed system.

15.1.2 National regulations

Germany Wassergefährdungsklasse (Germany). WGK number: 3

15.2 Chemical Safety Assessment A REACH chemical safety assessment (CSA) has been carried out. Refer to

annexes for exposure scenarios detailing use specific exposure controls.

### **SECTION 16: OTHER INFORMATION**

Sections indicated with the following have been revised

Header and Section 1.3

Updated version and date. New SDS Regulation 2015/830 format, all sections have been updated to include new information. Please review SDS with care.

#### References:

Existing ECHA registration(s) for Gasoline (CAS No. 86290-81-5) and Chemical Safety Report.

This Safety Data Sheet was prepared in accordance with EC Regulation (EC) 1907/2006 (REACH), 1272/2008 (CLP) & 2015/830.

#### Literature References:

 Halder CA, et al., 1985, Hydrocarbon nephropathy in male rats: identification of the nephrotoxic components of unleaded gasoline., Toxicol. Ind. Health 1:67-87

**LEGEND** 

LTEL Long Term Exposure Limit
STEL Short Term Exposure Limit
DNEL Derived No Effect Level

PNEC Predicted No Effect Concentration

PBT PBT: Persistent, Bioaccumulative and Toxic PPB very Persistent and very Bioaccumulative

OECD Organisation for Economic Cooperation and Development

ES Exposure Scenario

NOAEC no observed adverse effect concentration
NOAEL No Observed Adverse Effect Level

Page: 8 of 26

Revision: 4.1 Date: 10.06.2019

ACCORDING TO EC-REGULATIONS 1907/2006 (REACH), 1272/2008 (CLP) & 2015/830



Training advice: Consideration should be given to the work procedures involved and the potential extent of exposure as they may determine whether a higher level of protection is required.

#### **Disclaimers**

Information contained in this publication or as otherwise supplied to Users is believed to be accurate and is given in good faith, but it is for the Users to satisfy themselves of the suitability of the product for their own particular purpose. Vitol SA gives no warranty as to the fitness of the product for any particular purpose and any implied warranty or condition (statutory or otherwise) is excluded except to the extent that exclusion is prevented by law. Vitol SA accepts no liability for loss or damage (other than that arising from death or personal injury caused by defective product, if proved), resulting from reliance on this information. Freedom under Patents, Copyright and Designs cannot be assumed.

Annex to the extended Safety Data Sheet (eSDS) See below -

Revision: 4.1 Date: 10.06.2019

ACCORDING TO EC-REGULATIONS 1907/2006 (REACH), 1272/2008 (CLP) & 2015/830



Gasoline (0 -1% benzene content)

CAS Number 86290-81-5 EC Number 289-220-8

### **Summary of Parameters**

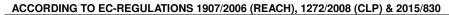
Physical Parameters				
Vapour pressure (Pa)			4 – 240 @ 37.8 °C (Value used for exposure assessment = 340)	
Partition Coefficien	t (log K <sub>OW</sub> )		2.00 - 20.43	
Aqueous solubility	(mg L <sup>-1</sup> )		1.6E+03 - 5.1E-18 (Value used for exposure assessment = 2.0E+02)	
Molecular weight			Not applicable	
Biodegradability			Not defined	
Human health Parameter (DNELs)				
	Short term	Inhalation (mg/m³)	1100	
		Dermal (mg/kg bw/day)	Not applicable	
Worker	L T	Inhalation (mg/m³)	3.2 (= 1 ppm)*	
Long Term		Dermal (mg/kg bw/day)	0.234*	
		Inhalation (mg/m³)	0.0032 (=1 ppb)* (0.93 mg/kg bw/day)	
Consumer		Dermal (mg/kg bw/day)	0.234*	
		Oral (mg/kg <sup>-1</sup> bw/day <sup>-1</sup> )	8.8	

### **Environmental Parameter (PNECs)**

Gasoline is a hydrocarbon UVCB. The hydrocarbon block method is used in PETRORISK to calculate the environmental toxicity (HC5) of each group of components in the substance. These are used to estimate the environmental risk for the substance. Therefore individual environmental compartments PNECs are not available for this product.

<sup>\*</sup> Concentration: benzene (Worst case assumption. Contains benzene. @1%).

Revision: 4.1 Date: 10.06.2019





**Table of Contents** 

Number	Title	Page:
Exposure Scenario 1	Distribution of Gasoline (0 – 1 % benzene content)	12
Exposure Scenario 2	Formulation and (re)packing of gasoline (0 – 1 % benzene content)	15
Exposure Scenario 3	Use of Gasoline (0 – 1 % benzene content) as a fuel - Industrial	18
Exposure Scenario 4	Use of Gasoline (0 – 1 % benzene content) as a fuel - Professional	21
Exposure Scenario 5	Use of Gasoline (0 − 1 % benzene content) as a fuel - Consumer	24

Contri		

Workers	
PROC1	Chemical production or refinery in closed process without likelihood of exposure or processes with equivalent containment conditions.
PROC2 Chemical production or refinery in closed continuous process with occasional controlled exposure equivalent containment conditions	
PROC2 (Storage)	Use in closed, continuous process with occasional controlled exposure. Bulk product storage.
PROC3	Manufacture or formulation in the chemical industry in closed batch processes with occasional controlled exposure or processes with equivalent containment condition.
PROC3 (Sampling)	Use in closed, continuous process with occasional exposure. Sample collection
PROC8a (Maintenance)	Transfer of substance or preparation (charging/discharging) from/to vessels/large containers at non-dedicated facilities Clean down and maintenance of vessels and containers.
PROC8b (Bulk)	Transfer of substance or preparation (charging/discharging) from/to vessels/large containers at dedicated facilities Bulk transfer in a closed system
PROC8b (Drum)	Transfer of substance or preparation (charging/discharging) from/to vessels/large containers at dedicated facilities Drum or batch transfers.
PROC8b (Refueling)	Transfer of substance or preparation (charging/discharging) from/to vessels/large containers at dedicated facilities Refueling vehicles, light aircraft or marine craft
PROC8b (aircraft)	Transfer of substance or preparation (charging/discharging) from/to vessels/large containers at dedicated facilities Refueling aircraft
PROC15 PROC16	Use as laboratory reagent. Using material as fuel sources, limited exposure to unburned product to be expected.
PROC16 (Additive)	Using material as fuel sources, limited exposure to unburned product to be expected. Use as a fuel additive.
Environment	
ERC1	Manufacture of substance
ERC2	Formulation of preparations
ERC3	Formulation in materials
ERC4	Industrial use of processing aids in processes and products, not becoming part of articles
ERC5	Industrial use resulting in inclusion into or onto a matrix
ERC6a	Industrial use resulting in manufacture of another substance (use of intermediates)
ERC6b	Industrial use of reactive processing aids
ERC6c	Industrial use of monomers for manufacture of thermoplastics
ERC6d	Industrial use of process regulators for polymerisation processes in production of resins, rubbers, polymers
ERC7	Industrial use of substances in closed systems
ERC9a	Wide dispersive indoor use of substances in closed systems
ERC9b	Wide dispersive outdoor use of substances in closed systems
Consumer	
PC13	Fuels
. 0.0	(Automotive refueling)
	(Scooter refueling)
	(Garden equipment refueling)
	(Garden equipment use)
	(darden equipment dee)

Revision: 4.1 Date: 10.06.2019

ACCORDING TO EC-REGULATIONS 1907/2006 (REACH), 1272/2008 (CLP) & 2015/830



#### Exposure Scenario 1 – Distribution of gasoline (0 – 1 % benzene content)

1.0 Contributing Scenarios			
Sector of uses SU	SU3 Industrial uses: Uses of substances as such or in preparations at industrial sites		
Process category [PROC]	PROC1 PROC2 PROC2 (Storage) PROC3 PROC3 (Sampling) PROC8a (Maintenance) PROC8b (Bulk) PROC15		
Chemical product category [PC]	Not applicable		
Article Categories [AC]	Not applicable		
Environmental release categories [ERC]	ERC1 ERC2 ERC3 ERC4 ERC5 ERC66 ERC60 ERC60 ERC60 ERC6C		
Specific Environmental Release Categories SPERC	ESVOC SpERC 1.1b v.1		

2.0 Operational conditions and risk management measures				
2.1 Control of worker exposure				
Product characteristics				
Physical form of product	Liquid with high volatility.			
Concentration of substance in product	Covers concentrations up to 10	00% (≤ 1 % benzene content)		
Human factors not influenced by risk manag	rement			
Potential exposure area	Not defined	Not defined		
Frequency and duration of use				
xposure duration per day Covers daily exposures up to 8 hours (unless stated differently).				
Frequency of use (days per year)	300	300		
Other operational conditions affecting works	er exposure			
Area of use	PROC3, PROC2 (Storage)	Outdoor		
Area of use	All other PROC's	Not defined (default = Indoor)		
Characteristics of the surroundings	Not defined	Not defined		

#### General measures applicable to all activities

Assumes a good basic standard of occupational hygiene is implemented. Assumes activities are at ambient temperature (unless stated differently).

#### General measures (skin irritants)

Avoid direct skin contact with product. Identify potential areas for indirect skin contact. Wear gloves (tested to EN374) if hand contact with substance likely. Clean up contamination/spills as soon as they occur. Wash off any skin contamination immediately. Provide basic employee training to prevent/minimise exposures and to report any skin problems that may develop.

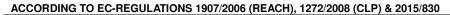
#### General measures (carcinogens)

Consider technical advances and process upgrades (including automation) for the elimination of releases. minimise exposure using measures such as closed systems, dedicated facilities and suitable general/local exhaust ventilation. Drain down systems and clear transfer lines prior to breaking containment. Clean/flush equipment, where possible, prior to maintenance Where there is potential for exposure: restrict access to authorised persons; provide specific activity training to operators to minimise exposures; wear suitable gloves and coveralls to prevent skin contamination; wear respiratory protection when its use is identified for certain contributing scenario; clear up spills immediately and dispose of waste safely. Ensure safe systems of work or equivalent arrangements are in place to manage risks. Regularly inspect, test and maintain all control measures. Consider the need for risk based health surveillance.

Technical conditions of use				
PROC1, PROC2, PROC3	Handle substance within a closed system.			
PROC8b (Bulk)	Ensure material transfers are under containment or extract ventilation. (Efficiency of at least 90 %)			
PROC15 Use fume cupboard. (Efficiency of at least 90 %)				
Organisational measures				
PROC3 (Sampling)	Sample via a closed loop or other system to avoid exposure. (Efficiency of at least 95 %)			
PROC8a (Maintenance)	Drain down and flush system prior to equipment break-in or maintenance. Retain drain downs in sealed storage pending disposal or for subsequent recycle. Clear spills immediately. (Inhalation - efficiency of at least 90 %)			

Page: 12 of 26

Revision: 4.1 Date: 10.06.2019





A-92 V4002A

Risk management measures related to human heal	lth		
Respiratory protection	No special measures	are required	
	PROC2 PROC8a (Maintenance		Wear suitable gloves tested to EN374. (Efficiency of at least 80 %)
Hand and/or Skin protection			Wear chemically resistant gloves (tested to EN374) in combination with 'basic' employee training. (Efficiency of at least 90 %)
Eye Protection	No special measures	are required	
Other operational conditions affecting worker expo	sure		
Wear suitable coveralls to prevent exposure to the skir	n. Clear transfer lines pri	ior to de-cou	pling. Avoid dip sampling.
2.2 Control of environmental exposure			
Amounts used			
Fraction of EU tonnage used in region:		0.1	
Regional use tonnage (tons/year):		1.11E+07	
Fraction of Regional tonnage used locally: tons/year		2.0E-03	
Annual site tonnage (tons/year):		21,202	
Average daily use (kg/day)		70,675	
Environment factors not influenced by risk manage	ement	•	
Flow rate of receiving surface water (m³/d):		Not define	ed (default = 18,000)
Local freshwater dilution factor:		10	
Local marine water dilution factor:		100	
Operational conditions		•	
Emission days (days/year):		300	
Release fraction to air from process (initial release prio	r to RMM):	1.0E-03	
Release fraction to wastewater from process (initial rel	ease prior to RMM):	1.0E-05	
Release fraction to soil from process (initial release pri	or to RMM):	1.0E-05	
Technical onsite conditions and measures to reduce			ns and releases to soil
Treat air emission to provide a typical removal efficience	• ( )	90	
If there is no discharge to domestic sewage treatment plant, Treat onsite			
wastewater (prior to receiving water discharge) to provide the required 0			
removal efficiency of (%):		1	
If discharging to domestic sewage treatment plant, provide the required			
onsite wastewater removal efficiency of $>=$ (%)			
Treat soil emission to provide a typical removal efficier	. , ,	0	
Common practices vary across sites thus conservative wastewater treatment required.	process release estima	ates used. If	discharging to domestic sewage treatment plant, no onsite
Organisational measures to prevent/limit release fr			
Do not apply industrial sludge to natural soils. Sludge s		ontained or r	eclaimed.
Conditions and measures related to municipal sew			
Size of municipal sewage system/treatment plant (m³/c	1)	2000	
Degradation effectiveness (%)		96.1	
Conditions and measures related to external treatment	-		
External treatment and disposal of waste should comp		and/or nation	al regulations.
Substance release quantities after risk managemen		T	
Maximum allowable site tonnage (MSafe) based on rel wastewater treatment removal (kg/d):	ease following total	2.58E+06	

3. Exposure estimation and reference to its source
--

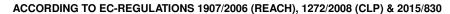
3.1 Human exposure prediction

Exposure assessment (method/calculation model) ECETOC TRA (benzene content)

	Inha	lation	Dei	Dermal		
Process category [PROC]	inhalation exposure (mg/m³)	Risk characterisation ratio (RCR)	dermal exposure (mg/kg bw/day)	Risk characterisation ratio (RCR)	Risk characterisation ratio (RCR)	
PROC1	0.00	0.00	0.03	0.15	0.15	
PROC2	0.50	0.50	0.03	0.12	0.62	
PROC2 (Storage)	0.35	0.35	0.14	0.57	0.94	
PROC3	0.70	0.70	0.03	0.15	0.85	
PROC3 (Sampling)	0.05	0.05	0.03	0.15	0.20	
PROC8a	0.25	0.25	0.14	0.57	0.84	

Page: 13 of 26

Revision: 4.1 Date: 10.06.2019





A-92 V4002A

(Maintenance)					
PROC8b (Bulk)	0.15	0.15	0.07	0.30	0.45
PROC15	0.05	0.05	0.00	0.01	0.06

### 3.2 Environmental exposure prediction

Exposure assessment (method/calculation model)

The Hydrocarbon Block Method has been used to calculate environmental exposure with the Petrorisk model.

Gasoline is a hydrocarbon UVCB. The hydrocarbon block method is used in PETRORISK to calculate the PEC of each group of components in the substance. These are used to estimate the environmental risk for the substance As the model assumes fractionation before entering the environment, the PEC is not of the substance as manufactured but is a some of the constituents expected to be present in the environmental compartment.

Environmental exposure	STP	freshwater	marine water	Soil	freshwater sediment	marine sediment
Predicted Environmental Exposure (PEC)	1.44 mg/L	5.06E-03 mg/L	1.45E-04 mg/L	1,68E-4 mg/kg ww	9.88E-03 mg/kg ww	9.88E-04 mg/kg ww
Risk characterisation ratio (RCR)	1.64E-03	2.74E-02	7.50E-04	7.99E-05	9.98E-03	9.93E-03

Human exposure prediction:

Route of Exposure	Exposure (µg/kg <sup>-1</sup> day <sup>-1</sup> )	Risk characterisation ratio (RCR)
Oral	0.36	3.62E-03
Inhalation	5.66	6.10E-3

4.0 Evaluation guidance to downstream user						
	_	Where other Risk Management Measures/Operational Conditions are adopted, then users should ensure that risks are managed to at least equivalent levels.				
	Available hazard data do n	Available hazard data do not support the need for a DNEL to be established for other health effects.				
For scaling see	Further details on scaling	Further details on scaling and control technologies are provided in SpERC factsheet (http://cefic.org/en/reach-				
	for-industries-libraries.html	for-industries-libraries.html).				
	Exposure calculated for be	Exposure calculated for benzene and assumes that the substance contains 1 % benzene. Arithmetic scaling				
	may be possible if the batc	may be possible if the batch contains < 1 % benzene				
Evposuro assossment	Worker	ECETOC TRA				
Exposure assessment instrument/tool/method	Environment	Environment  The Hydrocarbon Block Method has been used to calculate environment exposure with the Petrorisk model.				

Revision: 4.1 Date: 10.06.2019

ACCORDING TO EC-REGULATIONS 1907/2006 (REACH), 1272/2008 (CLP) & 2015/830



### Exposure Scenario 2 – Formulation and (re)packing of gasoline (0 – 1 % benzene content)

1.0 Contributing Scenarios	
Sector of uses SU	SU3 Industrial uses: Uses of substances as such or in preparations at industrial sites SU10 Formulation [mixing] of preparations and/or re-packaging (excluding alloys)
Process category [PROC]	PROC1 PROC2 PROC2 (Storage) PROC3 PROC3 (Sampling) PROC8a (Maintenance) PROC8b (Bulk) PROC8b (Drum/batch transfers) PROC15
Chemical product category [PC]	Not applicable
Article Categories [AC]	Not applicable
Environmental release categories [ERC]	ERC2
Specific Environmental Release Categories SPERC	ESVOC SpERC 2.2.v1

2.0 Operational conditions and risk management measures						
2.1 Control of worker exposure						
Product characteristics	Product characteristics					
Physical form of product	Liquid with high volatility.					
Concentration of substance in product	Covers concentrations up to 100%	% (≤ 1 % benzene content)				
Human factors not influenced by risk management						
Potential exposure area	Not defined					
Frequency and duration of use						
Exposure duration per day	Covers daily exposures up to 8 ho	ours (unless stated differently).				
Frequency of use (days per year)	300					
Other operational conditions affecting worker expo	sure					
Area of use	PROC3	Outdoor				
Alea oi use	All other PROC's	Not defined (default = Indoor)				
Characteristics of the surroundings	Not defined					

#### General measures applicable to all activities

Assumes a good basic standard of occupational hygiene is implemented. Assumes activities are at ambient temperature (unless stated differently).

#### General measures (skin irritants)

Avoid direct skin contact with product. Identify potential areas for indirect skin contact. Wear gloves (tested to EN374) if hand contact with substance likely. Clean up contamination/spills as soon as they occur. Wash off any skin contamination immediately. Provide basic employee training to prevent/minimise exposures and to report any skin problems that may develop.


### General measures (carcinogens)

Consider technical advances and process upgrades (including automation) for the elimination of releases. minimise exposure using measures such as closed systems, dedicated facilities and suitable general/local exhaust ventilation. Drain down systems and clear transfer lines prior to breaking containment. Clean/flush equipment, where possible, prior to maintenance Where there is potential for exposure: restrict access to authorised persons; provide specific activity training to operators to minimise exposures; wear suitable gloves and coveralls to prevent skin contamination; wear respiratory protection when its use is identified for certain contributing scenario; clear up spills immediately and dispose of waste safely. Ensure safe systems of work or equivalent arrangements are in place to manage risks. Regularly inspect, test and maintain all control measures. Consider the need for risk based health surveillance.

Technical conditions of use					
PROC1, PROC2, PROC2 (Storage), PROC3	Handle substance within a closed system.				
PROC3 (Sampling)	Sample via a closed loop or oth	Sample via a closed loop or other system to avoid exposure. (Efficiency of at least 95 %)			
PROC8b (Bulk), PROC8b (Drum/batch transfers)	Ensure material transfers are u	nder containment or extract ventilation. (Efficiency of at least			
PROCOD (Bulk), PROCOD (Druff/batch transfers)	97 %)				
PROC15	Use fume cupboard. (Efficiency of at least 90 %)				
Organisational measures					
	Drain down and flush system prior to equipment break-in or maintenance. Retain drain				
PROC8a (Maintenance)	downs in sealed storage pending disposal or for subsequent recycle. Clear spills				
	immediately. (Efficiency of at least 90 %)				
Risk management measures related to human he	ealth				
Respiratory protection	No special measures are requi	red.			
	PROC2, PROC2 (Storage)	Wear suitable gloves tested to EN374. (Efficiency of at			
	FHOOZ, FHOOZ (Storage)	least 80 %)			
Hand and/or Skin protection		Wear chemically resistant gloves (tested to EN374) in			
	PROC8a (Maintenance)	combination with 'basic' employee training. (Efficiency of			
		at least 90 %)			

Page: 15 of 26

Revision: 4.1 Date: 10.06.2019





A-92 V4002A

Eye Protection No special measures are required.					
Other operational conditions affecting worker exposure					
Wear suitable coveralls to prevent exposure to the skin. Clear transfer lines prior to de-coupling. Avoid dip sampling.					
2.2 Control of environmental exposure					
Amounts used					
Fraction of EU tonnage used in region:	0.1				
Regional use tonnage (tons/year):	9.97E+06				
Fraction of Regional tonnage used locally: (tons/year)	3.0E-03				
Annual site tonnage (tons/year):	3.0E+04				
Average daily use (kg/day):	1.0E+05				
Environment factors not influenced by risk management					
Flow rate of receiving surface water (m³/d):	Not defined (default = 18,000)				
Local freshwater dilution factor:	10				
Local marine water dilution factor:	100				
Operational conditions					
Emission days (days/year):	300				
Release fraction to air from process (initial release prior to RMM):	2.5E-02				
Release fraction to wastewater from process (initial release prior to RMM):	6.4E-04				
Release fraction to soil from process (initial release prior to RMM):	1.0E-04				
Technical onsite conditions and measures to reduce or limit discharges,	, air emissions and releases to soil				
Treat air emission to provide a typical removal efficiency of (%):	0				
If there is no discharge to domestic sewage treatment plant, Treat onsite					
wastewater (prior to receiving water discharge) to provide the required	95.7				
removal efficiency of (%):					
If discharging to domestic sewage treatment plant, provide the required	0				
onsite wastewater removal efficiency of >= (%)	0				
Treat soil emission to provide a typical removal efficiency of (%):	0				
Common practices vary across sites thus conservative process release estimates wastewater treatment required.	ates used. If discharging to domestic sewage treatment plant, no onsite				
Organisational measures to prevent/limit release from site					
Do not apply industrial sludge to natural soils. Sludge should be incinerated, c	contained or reclaimed.				
Conditions and measures related to municipal sewage treatment plant	L				
Size of municipal sewage system/treatment plant (m³/d)	2000				
Degradation effectiveness (%)	96.1				
Conditions and measures related to external treatment of waste for disp					
External treatment and disposal of waste should comply with applicable local	and/or national regulations.				
Substance release quantities after risk management measures					
Maximum allowable site tonnage (MSafe) based on release following total wastewater treatment removal (kg/d):	1.0E+05				
· - ·					

### 3. Exposure estimation and reference to its source

### 3.1 Human exposure prediction

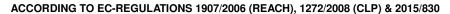
Exposure assessment (method/calculation model)

ECETOC TRA (benzene content)

	Inha	alation	Der	Dermal		
Process category [PROC]	inhalation exposure (mg/m³)	Risk characterisation ratio (RCR)	dermal exposure (mg/kg bw/day)	Risk characterisation ratio (RCR)	Risk characterisation ratio (RCR)	
PROC1	0.00	0.00	0.03	0.15	0.15	
PROC2	0.50	0.50	0.03	0.12	0.62	
PROC2 (Storage)	0.50	0.50	0.03	0.12	0.62	
PROC3	0.70	0.70	0.03	0.15	0.85	
PROC3 (Sampling)	0.05	0.05	0.03	0.15	0.20	
PROC8a (Maintenance)	0.25	0.25	0.14	0.59	0.84	
PROC8b (Bulk)	0.05	0.05	0.07	0.30	0.35	
PROC8b (Drum/batch transfers)	0.05	0.05	0.07	0.30	0.35	
PROC15	0.05	0.05	0.00	0.01	0.06	

Page: 16 of 26

Revision: 4.1 Date: 10.06.2019





A-92 V4002A

### 3.2 Environmental exposure prediction

Exposure assessment (method/calculation model)

The Hydrocarbon Block Method has been used to calculate environmental exposure with the Petrorisk model.

Gasoline is a hydrocarbon UVCB. The hydrocarbon block method is used in PETRORISK to calculate the PEC of each group of components in the substance. These are used to estimate the environmental risk for the substance As the model assumes fractionation before entering the environment, the PEC is not of the substance as manufactured but is a some of the constituents expected to be present in the environmental compartment.

Environmental exposure	STP	freshwater	marine water	Soil	freshwater sediment	marine sediment	
Predicted Environmental Exposure (PEC)	1.31E+00 mg/L	1.32E-01 mg/L	1.32E-02 mg/L	1.67E-03 mg/kg ww	9.00E-01 mg/kg ww	9.00E-02 mg/kg ww	
Risk characterisation ratio (RCR)	1.49E-01	6.83E-01	6.83E-02	4.99E-03	9.09E-01	9.09E-02	

Human exposure prediction:

Route of Exposure	Exposure (µg/kg <sup>-1</sup> day <sup>-1</sup> )	Risk characterisation ratio (RCR)
Oral	7.79	7.79E-02
Inhalation	165	1 78F-01

4.0 Evaluation guidance to downstream user					
For scaling see	Where other Risk Management Measures/Operational Conditions are adopted, then users should ensure that risks are managed to at least equivalent levels.  Available hazard data do not support the need for a DNEL to be established for other health effects.  Further details on scaling and control technologies are provided in SpERC factsheet (http://cefic.org/en/reachfor-industries-libraries.html).  Exposure calculated for benzene and assumes that the substance contains 1 % benzene. Arithmetic scaling may be possible if the batch contains < 1 % benzene				
Exposure assessment instrument/tool/method	Worker	ECETOC TRA			
	Environment	The Hydrocarbon Block Method has been used to calculate environmental exposure with the Petrorisk model.			

Revision: 4.1 Date: 10.06.2019

ACCORDING TO EC-REGULATIONS 1907/2006 (REACH), 1272/2008 (CLP) & 2015/830



### Exposure Scenario 3 – Use of Gasoline (0 – 1 % benzene content) as a fuel - Industrial

1.0 Contributing Scenarios	
Sector of uses SU	SU3 Industrial uses: Uses of substances as such or in preparations at industrial sites
Process category [PROC]	PROC1 PROC2 PROC2 (Storage) PROC3 PROC8a (Maintenance) PROC8b (Bulk) PROC8b (Drum/batch transfers) PROC8b (refuelling) PROC8b (refuelling aircraft) PROC16 PROC16 (Additive)
Chemical product category [PC]	Not applicable
Article Categories [AC]	Not applicable
Environmental release categories [ERC]	ERC7
Specific Environmental Release Categories SPERC	ESVOC SpERC 7.12a.v1

2.0 Operational conditions and risk management measures				
2.1 Control of worker exposure				
Product characteristics				
Physical form of product	Liquid with high volatility.			
Concentration of substance in product	Covers concentrations up	to 100% (≤ 1 % benzene content)		
Human factors not influenced by risk mana	gement			
Potential exposure area	Not defined			
Frequency and duration of use				
Exposure duration per day	Covers daily exposures up	to 8 hours (unless stated differently).		
Frequency of use (days per year)	300	300		
Other operational conditions affecting work	er exposure			
Area of use	PROC3	Outdoor		
Area of use	All other PROC's	Not defined (default = Indoor)		
Characteristics of the surroundings	Not defined	Not defined		
	•	·		

#### General measures applicable to all activities

Assumes a good basic standard of occupational hygiene is implemented. Assumes activities are at ambient temperature (unless stated differently).

#### General measures (skin irritants)

Avoid direct skin contact with product. Identify potential areas for indirect skin contact. Wear gloves (tested to EN374) if hand contact with substance likely. Clean up contamination/spills as soon as they occur. Wash off any skin contamination immediately. Provide basic employee training to prevent/minimise exposures and to report any skin problems that may develop.

#### General measures (carcinogens)

Consider technical advances and process upgrades (including automation) for the elimination of releases. minimise exposure using measures such as closed systems, dedicated facilities and suitable general/local exhaust ventilation. Drain down systems and clear transfer lines prior to breaking containment. Clean/flush equipment, where possible, prior to maintenance Where there is potential for exposure: restrict access to authorised persons; provide specific activity training to operators to minimise exposures; wear suitable gloves and coveralls to prevent skin contamination; wear respiratory protection when its use is identified for certain contributing scenario; clear up spills immediately and dispose of waste safely. Ensure safe systems of work or equivalent arrangements are in place to manage risks. Regularly inspect, test and maintain all control measures. Consider the need for risk based health surveillance.

Technical conditions of use					
PROC1, PROC2, PROC2 (Storage), PROC3, PROC16, PROC16 (Additive)	Handle substance within a closed system.				
PROC8b (Bulk), PROC8b (Drum/batch transfers), PROC8b (refuelling), PROC8b (refuelling aircraft)	Ensure material transfers are under containment or extract ventilation. (Efficiency of at least 90 %)				
Organisational measures	·				
PROC8a (Maintenance)	Drain down and flush system prior to equipment break-in or maintenance. Retain drain downs in sealed storage pending disposal or for subsequent recycle. Clear spills immediately. (Efficiency of at least 86 %)				
Risk management measures related to human hear	lth				
Respiratory protection	No special measures are required				
Hand and/or Skin protection	PROC2	Wear suitable gloves tested to EN374. (Efficiency of at least 80 %)			
Traina ana/or onitriprotection	PROC8a (Maintenance)	Wear chemically resistant gloves (tested to EN374) in combination with 'basic' employee training. (Efficiency of			

Page: 18 of 26

Revision: 4.1 Date: 10.06.2019





at least 90 %) **Eve Protection** No special measures are required. Other operational conditions affecting worker exposure Wear suitable coveralls to prevent exposure to the skin. Clear transfer lines prior to de-coupling. Avoid dip sampling. 2.2 Control of environmental exposure Amounts used Fraction of EU tonnage used in region: 0.1 Regional use tonnage (tons/year): 9.38E+05 Fraction of Regional tonnage used locally: (tons/year) Annual site tonnage (tons/year): 9.38E+05 Average daily use (kg/day): 3.13E+06 Environment factors not influenced by risk management Flow rate of receiving surface water (m3/d): Not defined (default = 18,000) Local freshwater dilution factor: 10 Local marine water dilution factor: 100 Operational conditions 300 Emission days (days/year): Release fraction to air from process (initial release prior to RMM): 5.00E-02 Release fraction to wastewater from process (initial release prior to RMM): 1.0E-05 Release fraction to soil from process (initial release prior to RMM): 0 Technical onsite conditions and measures to reduce or limit discharges, air emissions and releases to soil Treat air emission to provide a typical removal efficiency of (%): 95.0 If there is no discharge to domestic sewage treatment plant, Treat onsite wastewater (prior to receiving water discharge) to provide the required 91.1 removal efficiency of (%): If discharging to domestic sewage treatment plant, provide the required 0 onsite wastewater removal efficiency of >= (%) Treat soil emission to provide a typical removal efficiency of (%): 0 Common practices vary across sites thus conservative process release estimates used. If discharging to domestic sewage treatment plant, no onsite wastewater treatment required Conditions and measures related to municipal sewage treatment plant

nasteriate: treatment results
Organisational measures to prevent/limit release from site
Do not apply industrial sludge to natural soils. Sludge should be incinerated, contained or reclaimed.

Size of municipal sewage system/treatment plant (m³/d)	2000
Degradation effectiveness (%)	96.1

#### Conditions and measures related to external treatment of waste for disposal

External treatment and disposal of waste should comply with applicable local and/or national regulations.

#### Substance release quantities after risk management measures

Maximum allowable site tonnage (MSafe) based on release following total 5.30E+06 wastewater treatment removal (kg/d):

# 3. Exposure estimation and reference to its source


### 3.1 Human exposure prediction

Exposure assessment (method/calculation model) ECETOC TRA (benzene content)

	Inhalation		Der	Dermal		
Process category [PROC]	inhalation exposure (mg/m³)	Risk characterisation ratio (RCR)	dermal exposure (mg/kg bw/day)	Risk characterisation ratio (RCR)	Risk characterisation ratio (RCR)	
PROC1	0.00	0.00	0.03	0.15	0.15	
PROC2	0.50	0.50	0.03	0.12	0.62	
PROC2 (Storage)	0.35	0.35	0.14	0.59	0.94	
PROC3	0.70	0.70	0.03	0.15	0.85	
PROC8a (Maintenance)	0.35	0.35	0.14	0.59	0.94	
PROC8b (Bulk)	0.09	0.09	0.07	0.30	0.39	
PROC8b (Drum/batch transfers)	0.15	0.15	0.07	0.30	0.45	
PROC8b (refuelling)	0.15	0.15	0.07	0.30	0.45	
PROC8b	0.15	0.15	0.07	0.30	0.45	

Page: 19 of 26

Revision: 4.1 Date: 10.06.2019





A-92 V4002A

(refuelling aircraft)					
PROC16	0.25	0.25	0.03	0.15	0.40
PROC16 (Additive)	0.25	0.25	0.03	0.15	0.40

### 3.2 Environmental exposure prediction

Exposure assessment (method/calculation model)

The Hydrocarbon Block Method has been used to calculate environmental exposure with the Petrorisk model.

Gasoline is a hydrocarbon UVCB. The hydrocarbon block method is used in PETRORISK to calculate the PEC of each group of components in the substance. These are used to estimate the environmental risk for the substance As the model assumes fractionation before entering the environment, the PEC is not of the substance as manufactured but is a some of the constituents expected to be present in the environmental compartment.

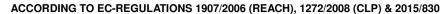
Environmental exposure	STP	freshwater	marine water	Soil	freshwater sediment	marine sediment
Predicted Environmental Exposure (PEC)	6.39E-01 mg/L	6.40E-02 mg/L	6.40E-02 mg/L	5.07E-03 mg/kg ww	4.37E-01 mg/kg ww	4.37E-02 mg/kg ww
Risk characterisation ratio (RCR)	7.24E-02	3.32E-01	3.32E-02	1.52E-02	4.41E-01	4.41E-02

Human exposure prediction:

Route of Exposure	Exposure (μg/kg <sup>-1</sup> day <sup>-1</sup> )	Risk characterisation ratio (RCR)
Oral	3.90	3.90E-02
Inhalation	511	5.51E-01

4.0 Evaluation guidance to downstream user					
For scaling see	Where other Risk Management Measures/Operational Conditions are adopted, then users should ensure that risks are managed to at least equivalent levels.  Available hazard data do not support the need for a DNEL to be established for other health effects.  Further details on scaling and control technologies are provided in SpERC factsheet (http://cefic.org/en/reachfor-industries-libraries.html).  Exposure calculated for benzene and assumes that the substance contains 1 % benzene. Arithmetic scaling may be possible if the batch contains < 1 % benzene				
Exposure assessment instrument/tool/method	Worker	ECETOC TRA			
	Environment	The Hydrocarbon Block Method has been used to calculate environmental exposure with the Petrorisk model.			

Revision: 4.1 Date: 10.06.2019





#### Exposure Scenario 4 – Use of Gasoline (0 – 1 % benzene content) as a fuel - Professional

1.0 Contributing Scenarios		
Sector of uses SU  SU22 Professional uses: Public domain (administration, education, entertainment, services, craftsmen)		
Process category [PROC]	PROC1 PROC2 PROC2 (Storage) PROC3 PROC8a (Maintenance) PROC8b (Bulk) PROC8b (Drum/batch transfers) PROC8b (refuelling) PROC16	
Chemical product category [PC]	Not applicable	
Article Categories [AC]	Not applicable	
Environmental release categories [ERC]	ERC9a ERC9b	
Specific Environmental Release Categories SPERC	ESVOC SpERC 9.12b.v1	

2.0 Operational conditions and risk management measures						
2.1 Control of worker exposure						
Product characteristics						
Physical form of product	Liquid with high volatility.					
Concentration of substance in product	Covers concentrations up	to 100% (≤ 1 % benzene content)				
Human factors not influenced by risk manage	gement					
Potential exposure area	Not defined					
Frequency and duration of use						
Exposure duration per day	Covers daily exposures up	o to 8 hours (unless stated differently).				
Frequency of use (days per year)	300					
Other operational conditions affecting work	er exposure					
Area of use	PROC3	Outdoor				
Area of use	All other PROC's	Not defined (default = Indoor)				
Characteristics of the surroundings	Not defined	Not defined				

#### General measures applicable to all activities

Assumes a good basic standard of occupational hygiene is implemented. Assumes activities are at ambient temperature (unless stated differently).

#### General measures (skin irritants)

Avoid direct skin contact with product. Identify potential areas for indirect skin contact. Wear gloves (tested to EN374) if hand contact with substance likely. Clean up contamination/spills as soon as they occur. Wash off any skin contamination immediately. Provide basic employee training to prevent/minimise exposures and to report any skin problems that may develop.

#### General measures (carcinogens)

Consider technical advances and process upgrades (including automation) for the elimination of releases. minimise exposure using measures such as closed systems, dedicated facilities and suitable general/local exhaust ventilation. Drain down systems and clear transfer lines prior to breaking containment. Clean/flush equipment, where possible, prior to maintenance Where there is potential for exposure: restrict access to authorised persons; provide specific activity training to operators to minimise exposures; wear suitable gloves and coveralls to prevent skin contamination; wear respiratory protection when its use is identified for certain contributing scenario; clear up spills immediately and dispose of waste safely. Ensure safe systems of work or equivalent arrangements are in place to manage risks. Regularly inspect, test and maintain all control measures. Consider the need for risk based health surveillance.

Technical conditions of use					
PROC1, PROC2, PROC2 (Storage), PROC3, PROC16	Handle substance within a closed system.				
PROC2 (Storage)	Provide a good standard of general ventilation. Natural ventilation is from doors, windows etc. Controlled ventilation means air is supplied or removed by a powered fan. (Efficiency o at least 30 %)				
PROC8b (Bulk), PROC8b (Drum/batch transfers), PROC8b (refuelling)	Ensure material transfers are under containment or extract ventilation. (Efficiency of at least 90 %)				
Organisational measures	•				
PROC8a (Maintenance)	PROC8a (Maintenance)  Drain down and flush system prior to equipment break-in or maintenance. Retain drain downs in sealed storage pending disposal or for subsequent recycle. Clear spills				
immediately. (Efficiency of at least 83 %)					
Risk management measures related to human health					
Respiratory protection	No special measures are required.				
Hand and/or Skin protection	PROC2 Wear suitable gloves tested to EN374. (Efficiency of at				

Revision: 4.1 Date: 10.06.2019





ACCORDING TO EC-REGULATIONS 1907/2006 (REA	A-92 V4002A	
		least 80 %)
	PROC8a (Maintenance)	Wear chemically resistant gloves (tested to EN374) in combination with 'basic' employee training. (Efficiency of at least 98 %)
Eye Protection	No special measures are required.	
Other operational conditions affecting worker expo	sure	
Wear suitable coveralls to prevent exposure to the skin	. Clear transfer lines prior to de-coup	oling. Avoid dip sampling.
2.2 Control of environmental exposure		
Amounts used		

Α Fraction of EU tonnage used in region: Regional use tonnage (tons/year): 8.85E+05 Fraction of Regional tonnage used locally: (tons/year) 5.0E-04 Annual site tonnage (tons/year): 442 Average daily use (kg/day): 1211

Environment factors not influenced by risk management Flow rate of receiving surface water (m<sup>3</sup>/d):

Not defined (default = 18,000) Local freshwater dilution factor: Local marine water dilution factor: 100

Operational conditions

2

365 Emission days (days/year): 1.0E-02 Release fraction to air from process (initial release prior to RMM): Release fraction to wastewater from process (initial release prior to RMM): 1.0E-05 Release fraction to soil from process (initial release prior to RMM): 1.0E-05

Technical onsite conditions and measures to reduce or limit discharges, air emissions and releases to soil

Treat air emission to provide a typical removal efficiency of (%): If there is no discharge to domestic sewage treatment plant, Treat onsite wastewater (prior to receiving water discharge) to provide the required removal efficiency of (%):

If discharging to domestic sewage treatment plant, provide the required onsite wastewater removal efficiency of >= (%)

Treat soil emission to provide a typical removal efficiency of (%):

Common practices vary across sites thus conservative process release estimates used. If discharging to domestic sewage treatment plant, no onsite wastewater treatment required.

0

0m

0

0

Organisational measures to prevent/limit release from site

Do not apply industrial sludge to natural soils. Sludge should be incinerated, contained or reclaimed.

Conditions and measures related to municipal sewage treatment plant

Size of municipal sewage system/treatment plant (m³/d) 2000 Degradation effectiveness (%) 96.1

Conditions and measures related to external treatment of waste for disposal

External treatment and disposal of waste should comply with applicable local and/or national regulations.

Substance release quantities after risk management measures

Maximum allowable site tonnage (MSafe) based on release following total 6.06E+04 wastewater treatment removal (kg/d):

#### 3. Exposure estimation and reference to its source

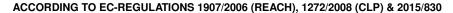
#### 3.1 Human exposure prediction

Exposure assessment (method/calculation model) ECETOC TRA (benzene content)

	Inhalation		Dei	mal	Combined
Process category [PROC]	inhalation exposure (mg/m³)	Risk characterisation ratio (RCR)	dermal exposure (mg/kg bw/day)	Risk characterisation ratio (RCR)	Risk characterisation ratio (RCR)
PROC1	0.00	0.00	0.03	0.15	0.15
PROC2	0.50	0.50	0.03	0.12	0.62
PROC2 (Storage)	0.35	0.35	0.14	0.59	0.94
PROC3	0.70	0.70	0.03	0.15	0.85
PROC8a (Maintenance)	0.85	0.85	0.03	0.12	0.97
PROC8b (Bulk)	0.25	0.25	0.07	0.30	0.55
PROC8b (Drum/batch transfers)	0.25	0.25	0.07	0.30	0.55

Page: 22 of 26

Revision: 4.1 Date: 10.06.2019





A-92 V4002A

PROC8b (refuelling)	0.25	0.25	0.07	0.30	0.55
PROC16	0.50	0.50	0.03	0.15	0.65

### 3.2 Environmental exposure prediction

Exposure assessment (method/calculation model)

The Hydrocarbon Block Method has been used to calculate environmental exposure with the Petrorisk model.

Gasoline is a hydrocarbon UVCB. The hydrocarbon block method is used in PETRORISK to calculate the PEC of each group of components in the substance. These are used to estimate the environmental risk for the substance As the model assumes fractionation before entering the environment, the PEC is not of the substance as manufactured but is a some of the constituents expected to be present in the environmental compartment.

Environmental exposure	STP	freshwater	marine water	Soil	freshwater sediment	marine sediment	
Predicted Environmental Exposure (PEC)	2.48E-05 mg/L	3.64E-03 mg/L	1.42E-04 mg/L	2.18E-04 mg/kg ww	7.20E-03 mg/kg ww	3.60E-05 mg/kg ww	
Risk characterisation ratio (RCR)	2.81E-05	2.00E-02	7.56E-05	1.99E-04	7.33E-03	3.59E-05	

Human exposure prediction:

Route of Exposure	Exposure (μg/kg <sup>-1</sup> day <sup>-1</sup> )	Risk characterisation ratio (RCR)	
Oral	2.79	2.79E-03	
Inhalation	5.18	5.58E-03	

4.0 Evaluation guidance to downstream user						
For scaling see	risks are managed to at lea Available hazard data do no Further details on scaling a for-industries-libraries.html) Exposure calculated for be	Where other Risk Management Measures/Operational Conditions are adopted, then users should ensure that risks are managed to at least equivalent levels.  Available hazard data do not support the need for a DNEL to be established for other health effects.  Further details on scaling and control technologies are provided in SpERC factsheet (http://cefic.org/en/reachfor-industries-libraries.html).  Exposure calculated for benzene and assumes that the substance contains 1 % benzene. Arithmetic scaling may be possible if the batch contains < 1 % benzene				
Exposure assessment	Worker	ECETOC TRA				
instrument/tool/method	Environment	Environment The Hydrocarbon Block Method has been used to calculate environment exposure with the Petrorisk model.				

Revision: 4.1 Date: 10.06.2019

ACCORDING TO EC-REGULATIONS 1907/2006 (REACH), 1272/2008 (CLP) & 2015/830




### Exposure Scenario 5 - Use of Gasoline (0 - 1 % benzene content) as a fuel - Consumer

1.0 Contributing Scenarios	
Sector of uses SU	SU21 Consumer uses: Private households (= general public = consumers)
Process category [PROC]	Not applicable
Chemical product category [PC]	PC13 PC13 (Automotive refueling) PC13 (Scooter refueling) PC13 (Garden equipment refueling) PC13 (Garden equipment use)
Article Categories [AC]	Not applicable
Environmental release categories [ERC]	ERC9a ERC9b
Specific Environmental Release Categories SPERC	ESVOC SpERC 9.12c.v1

2.0 Operational conditions and risk manager	ment measures					
2.1 Control of worker exposure						
Product characteristics						
Physical form of product		Liquid with high volatility.				
Concentration of substance in product		Covers concentrations up to 100% (≤ 1 % benzene content)				
Human factors not influenced by risk manag	ement					
		Automotive refueling; Scooter refueling	210 cm <sup>2</sup>			
Potential exposure area (Skin Contact)	PC13	Garden equipment use;				
		Garden equipment refueling	420 cm <sup>2</sup>			
Frequency and duration of use		darden equipment relicening	L			
Troqueries and advancer or acc		Automotive refueling:	1			
5 1 8 0 (5 p)	2010	Scooter refueling	0.05			
Exposure duration (hours/Event)	PC13	Garden equipment use	0.03			
		Garden equipment refueling	2.00			
		Automotive refueling;	52			
		Scooter refueling	(Covers frequency up to:			
Frequency of use (days per year)	PC13	- Coode relacing	weekly use)			
requestey of add (days por your)	1 0 10	Garden equipment use;	26			
		Garden equipment refueling	(Covers frequency up to: once			
			in two weeks.) 37500			
		Automotive refueling Scooter refueling	37500			
Amounts used (g/Event)	PC13	Garden equipment use;				
		Garden equipment refueling	750			
Other operational conditions affecting works	er exposure	adiden equipment relacing	I .			
Area of use	Not defined					
7.104 0.400		Automotive refueling;				
		Scooter refueling;	Outdoor			
Characteristics of the surroundings	PC13	Garden equipment use				
		Garden equipment refueling	34 m³			
Risk Management Measures		3	- T			
Respiratory protection	No specific	measures identified.				
Hand and/or Skin protection	No specific	measures identified.				
Eve Protection		measures identified.				
2.2 Control of environmental exposure						
Amounts used						
Fraction of EU tonnage used in region:		0.1				
Regional use tonnage (tons/year):		8.15E+06				
Fraction of Regional tonnage used locally: (tons	/year)	5.0E-04				
Annual site tonnage (tons/year):		4.08E+03	4.08E+03			
Average daily use (kg/day):		1.12E+04				
Environment factors not influenced by risk r	nanagement	•				
Flow rate of receiving surface water (m³/d):		Not defined (default = 18,00	0)			
Local freshwater dilution factor:		10	,			
Local marine water dilution factor:		100				
Operational conditions						
Emission days (days/year):		365				
Release fraction to air from process (initial release	se prior to RMM):	1.0E-02				

Revision: 4.1 Date: 10.06.2019





A-92 V4002A

Release fraction to wastewater from process (initial release prior to RMM):	1.0E-05			
Release fraction to soil from process (initial release prior to RMM):	1.0E-05			
Conditions and measures related to municipal sewage treatment plant				
Size of municipal sewage system/treatment plant (m³/d)	2000			
Degradation effectiveness (%)	96.1			
Conditions and measures related to external treatment of waste for disposal				
External treatment and disposal of waste should comply with applicable local and/or national regulations.				
Substance release quantities after risk management measures				
Maximum allowable site tonnage (MSafe) based on release following total wastewater treatment removal (kg/d):	5.31E+05			

#### 3. Exposure estimation and reference to its source

#### 3.1 Human exposure prediction

Exposure assessment (method/calculation model)

ECETOC TRA (benzene content)

Yearly Use (Chronic)

	Inha	lation	Der	Dermal		
Chemical product category [PC]	inhalation exposure (mg/m³)	Risk characterisation ratio (RCR)	dermal exposure (mg/kg bw/day)	Risk characterisation ratio (RCR)	Risk characterisation ratio (RCR)	
PC13 (Automotive refueling)	0.002	0.69	0.00	0.01	0.70	
PC13 (Scooter refueling)	0.001	0.46	0.00	0.01	0.47	
PC13 (Garden equipment use)	0.003	0.87	0.00	0.00	0.87	
PC13 (Garden equipment refueling)	0.001	0.18	0.00	0.02	0.20	

### 3.2 Environmental exposure prediction

Exposure assessment (method/calculation model)

The Hydrocarbon Block Method has been used to calculate environmental exposure with the Petrorisk model.

Gasoline is a hydrocarbon UVCB. The hydrocarbon block method is used in PETRORISK to calculate the PEC of each group of components in the substance. These are used to estimate the environmental risk for the substance As the model assumes fractionation before entering the environment, the PEC is not of the substance as manufactured but is a some of the constituents expected to be present in the environmental compartment.

Environmental exposure	STP	freshwater	marine water	Soil	freshwater sediment	marine sediment
Predicted Environmental Exposure (PEC)	2.28E-03 mg/L	3.85E-03 mg/L	2.29E-05 mg/L	5.04E-04 mg/kg ww	8.59E-03 mg/kg ww	1.56E-04 mg/kg ww
Risk characterisation ratio (RCR)	2.59E-04	2.10E-02	1.18E-04	1.24E-03	8.73E-03	1.58E-04

Human exposure prediction:

Route of Exposure	Exposure (µg/kg <sup>-1</sup> day <sup>-1</sup> )	Risk characterisation ratio (RCR)	
Oral	0.30	2.95E-03	
Inhalation	5.18	5.58E-03	

4.0 Evaluation guidance to downstream user						
	Where other Risk Management Measures/Operational Conditions are adopted, then users should ensure that					
	risks are managed to at least equivalent levels.					
	Available hazard data do not support the need for a DNEL to be established for other health effects.					
For scaling see	Further details on scaling and control technologies are provided in SpERC factsheet (http://cefic.org/en/reach-					
	for-industries-libraries.html).					
	Exposure calculated for benzene and assumes that the substance contains 1 % benzene. Arithmetic scaling					
	may be possible if the batch contains < 1 % benzene					
Exposure assessment	Consumer	ECETOC TRA				

Revision: 4.1 Date: 10.06.2019

ACCORDING TO EC-REGULATIONS 1907/2006 (REACH), 1272/2008 (CLP) & 2015/830



instrument/tool/method	Environment	The Hydrocarbon Block Method has been used to calculate environmental exposure with the Petrorisk model.
		cxposure with the retronsk model.